

UiO **University of Oslo**

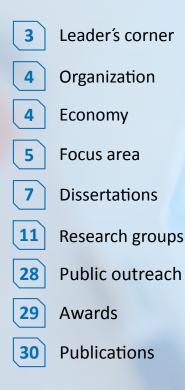


Research Institute of Internal Medicine (RIIM)

ANNUAL REPORT 2021

RIIM ANNUAL REPORT 2021

Pages



RIIM ANNUAL REPORT 2021

More information at the web pages: http://ous-research.no/riim

TEXT: RIIM PUBLISHER: Oslo University Hospital ALL PHOTOS (if not otherwise noted): Øystein H. Horgmo, University of Oslo LAYOUT og TRYKK: Møklegaard Print Shop AS SAMPLES: 100

Leader's corner



Professor Bente Halvorsen Head of the Research Institute of Internal Medicine

As for all other parts of society, RIIM has been influenced by the Covid-19 pandemic also during 2021. The pandemic results in new research opportunities, and several groups at RIIM are involved in the important task of collection and analysis of patient materials from patients suffering from Covid-19, and many important publications about Covid-19 have already been published originating from RIIM. The biobank with material from these patients will in the coming years prove to be valuable for further understanding of the pandemic as well as helping us meeting future challenges in a better way. Although much resources and personnel have been allocated to Covid-19 research, the institute have still been able to regain momentum in our "normal" research an publish high quality research.

In Norway, we were so fortunate that we already in early 2021 had access to vaccines against Covid-19. But during the spring 2021, Norway and Denmark stopped the ChAdOx1 nCoV-19 vaccination after several reported cases of vaccine-induced syndrome of severe thrombosis and thrombocytopenia (VITT) with fatal outcome. Through an intensive collaboration with other milieus at the hospital, several researchers from RIIM were heavily involved in this work, linking the severe outcomes to this specific vaccine helping the government decide to halt the use of this vaccine. Further, several groups at RIIM were also involved in a more detailed description of the underlying mechanisms in this VITT suggesting that antibody-mediated thrombus formation in VITT patients is accompanied by a massive innate immune activation with activation of neutrophils, at least partly induced by IC-mediated mechanisms with NET formation as a major pathogenic event. This work is a prime example of translational research, where the proximity

and collaboration between clinicians and the basal researchers prove its importance for altering the patient treatment, in this case stopping the use of a specific vaccine.

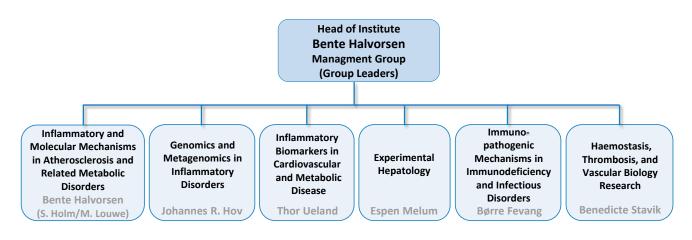
As scientists we have a responsibility towards the society to convey our research. During 2021, researchers from RIIM (Xiang Yi Kong, Ida Gregersen and Maria Belland Olsen), have established the podcast "*Labprat*" where they every week present research from RIIM in a form accessible for all. The podcast is free and available on most platforms and have during the year become among the most popular in the field of medical sciences here in Norway.

OUS is moving forward in planning of the new hospital. This is an important process for the future quality of the health care both in Oslo and Norway. For RIIM, this process is challenging, as it raises uncertainties of our final location and how our work will be possible during the process of building the new hospital. Thus, many of us here at RIIM spend a lot of time planning for the new hospital, ensuring that we also in the future will be properly rigged to do our research. "C1 rokade", the first stage in the OUS 2030, has been planned during 2021 and will affects us the next years to come.

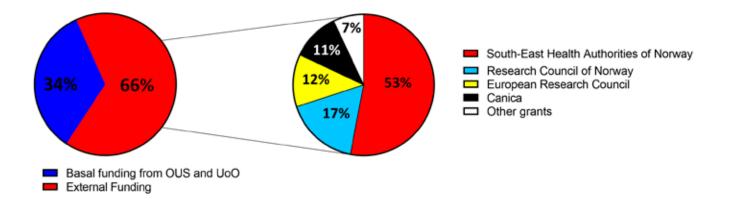
As always, the most challenging situation for RIIM is the economic situation, as we are completely dependent upon external financing. Like previous years, also in 2021 RIIM scientists were granted large research funds, enabling us to do our research and publish high quality papers. During 2021 several groundbreaking papers were published, like Prof. Tom Hemmings Karlsen's Lancet paper in the end of 2021 and Dr. Holm et al - and Dr. Schultz et al. vaccine papers in prestigious journals. In sum, 2021 RIIM scientist published the highest number of publications ever.

Looking further into 2022 – we know that pandemics is still ongoing - and there is a dark, dark cloud of war above Europe. In spite these challenges, RIIM's outmost important role is to continue research– and sustain as a robust platform for research and teaching of the next generation scientists. We must keep up the work of financing– and ambition of addition EU fundings. Work for RIIMs lab area in OUS 2030 will be important and challenging and will flavoring the year to come. But most of all, we must still contribute to society and scientific impact of our translational research. Thanks to all RIIM personal – in spite of a pandemic and restrictions, you have all contributed to fantastic scientific 2021.

ORGANIZATION



ECONOMY / FUNDING



The institute's total funding amounted to NOK 63,4 mill in 2020. NOK 36,6 mill (58%) was funds from external sources, while NOK 26,8 mill (42%) was from Oslo University Hospital and University of Oslo. The contributions from external sources are shown in the chart to the right.

FOCUS AREA

Discovery of VITT, a severe side effect of the AstraZeneca COVID-19 vaccine. Truely collaborational, translational, bedside-to-bench research:

By Annika Elisabet Michelsen

From late December 2020, less than a year after the onset of the COVID-19 pandemic, elderly and health care workers were offered vaccination against the SARS-CoV2 virus. The two first registered vaccines was based on mRNA technology in contrast to the third one based on a virus vector technology. The clinical trial testing of the third vaccine, popularly called ChAdOx since it is based on chimpanzee adenovirus and developed in collaboration with University of Oxford, had only been performed in persons aged 18-55 and national health authorities in most countries therefore recommended its use only for persons younger than 65. Practically speaking, this resulted in ChAdOx being used for vaccination of rather young, often female, health care workers from 8th February 2021 in Norway.

11th of March, after more than 130 000 doses being administered, Norwegian Institute of Public Health (NIPH) decided to pause the use of ChAdOx due to reports from Denmark and Austria of possible serious adverse reactions. During the next few days five patients, all vaccinated with ChAdOx the last 10 days, were admitted to Rikshospitalet with serious venous thrombosis at unusual places, low platelet count, and in four of the patients also cerebral bleeding. Clinical staff faced a difficult situation with seriously ill patients without knowing the optimal treatment balancing between thrombosis and bleeding. Hematologists and RIIM scientists Pål André Holme and Nina H Schultz contacted several research groups in Norway for help and collected different types of samples from the patients. The Norwegian National Unit for Platelet Immunology at University Hospital of North Norway in Tromsø found remarkably high levels of antibody against platelet factor 4 (PF4) (1), a phenomenon seen only rarely in patients with heparin-induced thrombocytopenia (HIT). At RIIM other projects were put aside to free up capacity to characterize the samples. After some intensive days of working we

could in collaboration with research milieus at OUS, UiO and NIPH, outline some characteristics of vaccine induced thrombocytopenic thrombosis (VITT). The finding of antibodies against PF4 in VITT was published by Greinacher et al (2) at the same time as us and later confirmed also by Scully et al (3). In HIT, antibodies are raised against PF4 which has been conformationally changed by heparin (a negatively charged molecule) to expose a neoepitope in PF4. The a-PF4 antibodies bind to and activate platelets causing thrombosis and dramatic consumption of platelets. But how can the newly vaccinated previously healthy persons with VITT have such antibodies when they have not been exposed to heparin? We expected PF4 to be complexes to, and transformed by, a polyanion and therefore performed an immunoprecipition and subsequent mass spectrometry to analyze the protein content. In the immunocomplex, PF4 was associated with several proteins potentially regulating both inflammation and coagulation. We found high levels of several soluble immunoreactants in circulation, and a thrombus characterized by more neutrophils than observed in other cerebral venous thrombi (4). Importantly, no proteins or peptides related to the vaccine vector or SARS-CoV2 spike protein was detected, neither in immunocomplex nor in thrombus. Moreover, there were findings of neutrophil extracellular traps (NETs) and cell free DNA both in plasma and in thrombus. Presumably, the rare VITT syndrome causing platelet activation and thrombus formation is accompanied by a massive innate immune activation with particular activation of neutrophils, at least partly

induced by immunocomplex-mediated mechanisms with NET formation as a major pathogenic event. This work emphasizes the benefit and importance of a close contact between clinical and lab researchers to quickly achieve knowledge that in some cases can guide the treatment of patients and hopefully also can be usefully in the future.

References:

- Schultz NH, Sorvoll IH, Michelsen AE, Munthe LA, Lund-Johansen F, Ahlen MT, Wiedmann M, Aamodt AH, Skattor TH, Tjonnfjord GE, Holme PA. Thrombosis and Thrombocytopenia after ChAdOx1 nCoV-19 Vaccination. N Engl J Med. 2021;384(22):2124-30.
- Greinacher A, Thiele T, Warkentin TE, Weisser K, Kyrle PA, Eichinger S. Thrombotic Thrombocytopenia after ChAdOx1 nCov-19 Vaccination. N Engl J Med. 2021;384(22): 2092-101.
- Scully M, Singh D, Lown R, Poles A, Solomon T, Levi M, Goldblatt D, Kotoucek P, Thomas W, Lester W. Pathologic Antibodies to Platelet Factor 4 after ChAdOx1 nCoV-19 Vaccination. N Engl J Med. 2021;384(23):2202-11.
- Holm S, Kared H, Michelsen AE, Kong XY, Dahl TB, Schultz NH, Nyman TA, Fladeby C, Seljeflot I, Ueland T, Stensland M, Mjaaland S, Goll GL, Nissen-Meyer LS, Aukrust P, Skagen K, Gregersen I, Skjelland M, Holme PA, Munthe LA, Halvorsen B. Immune complexes, innate immunity, and NE Tosis in ChAdOx1 vaccine-induced thrombocytopenia. Eur Heart J. 2021;42(39):4064-72.



"The finding that the AstraZeneca vaccine had to be the cause of the severe thrombocytopenia and thrombotic events in the patients admitted was reported widely in the Norwegian press and internationally."

Using gene editing to cure congenital bleeding disorders

By Maria Eugenia Chollet Dugarte and Benedicte Stavik

In contrast to more common diseases that have a complex pathology, monogenic diseases are caused by a single error in a protein coding gene. The error can be a substitution, deletion, or insertion of a nucleic acid base in DNA, leading to impaired activity of the corresponding protein. Monogenic diseases range from asymptomatic to severe, and although many are subjected to treatment there are no cures for these conditions. Until now. The nature of these diseases makes them ideal candidates for gene therapy and, more recently, gene editing.

Congenital factor (F) VII deficiency is one such example. It is a

hereditary bleeding disorder similar to the more known Haemophilia, although it is less frequent. As indicated by the name, the genetic error is located in the **F7** gene that encodes the pro-coagulant FVII protein. FVII is an important factor in the blood coagulation cascade and its presence has been thought to be essential for human development and survival.

Heterozygous individuals have about 50 % FVII activity and are asymptomatic, while homozygous patients can have less than 1 % of normal activity. Excessive menstrual bleeding in women and mucocutaneous bleeding (epistaxis, gums bleeding, easy bruising) are common symptoms, while in severe cases intracranial hemorrhage can occur. Generally, FVII deficiency occurs in 1 in every 500.000 individuals, however, it is almost ten times more common in Norway due to a founder effect. Also, almost all patients in Norway has the same mutation. Thus, it is especially relevant to study this disease in Norway. In our studies, we use CRISPR-Cas9 technology to edit the error in the *F7* gene in order to rescue FVII protein activity. With this technology we can target the single base-pair that is wrong and replace the disease-causing nucleic acid base with the correct one. The most frequent FVII mutation in Norway, denoted c.479A>G (DNA) or p.Q100R (protein), has a single nucleotide error at position 479 in the F7 gene, where an adenosine (A) base is exchanged with a guanine (G) base. This results in a change in the codon from CAG, which codes for the amino acid Glutamine, to CGG, which codes for Arginine, and the protein sequence is changed accordingly (Figure 1). In vitro studies using recombinant expression of FVII carrying this mutation have shown that the mutated protein is not able to fold into the correct 3-dimentional structure, and hence is retained in the endoplasmic reticulum and not secreted. Using a specifically designed guide RNA, we direct the Cas9 to make a double stranded cut at position 479 in the F7 gene, and with a DNA donor template the wrong base, guanine in this case, is replaced by the correct, adenosine, through homology directed repair

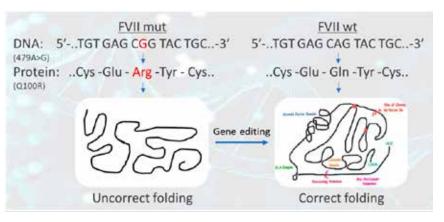


Fig. 1. DNA and protein sequence of FVII with (left) or without (right) the disease-causing mutation.

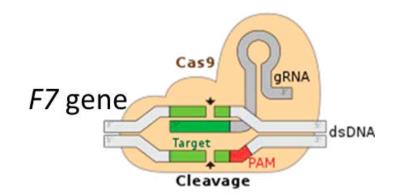


Fig. 2 Illustration of how the Cas9 protein identifies the correct sequence in DNA through base-pairing with the guide RNA.

(Figure 2). This restores the codon sequence, leading to the correct amino acid being inserted and proper folding and secretion of the protein.

Although CRISPR gene editing has been performed directly in a few patients in an ongoing groundbreaking clinical trial to correct blindness, it is still a long way from being used to directly target the patient's liver. Hence, we perform the gene editing in stem cells that we have reprogrammed from blood cells of the patients. Our hospital runs the certified Haemophilia Comprehensive Care Centre for bleeding disorders and all FVII deficient patients are examined and followed up here. This gives us unique access to the whole population of patients in Norway and they are easily recruited by us

and our collaborators. Following gene editing, the stem cells are differentiated into liver cells, as this is the site of FVII production in the body, and can be transplanted back to the patient without the risk of rejection. It is essential that only a small increase in protein activity will restore FVII function and ameliorate the bleeding phenotype thus improving the quality of life of these patients. Successful CRISPRguided base replacement has also been achieved in Espen Melum's group, another team at the RIIM, with promising editing efficacy in both murine embryonic stem cells and human terminally differentiated cells. Thus, the institute now has extensive experience in CRISPR gene editing, applied in different cells, for different diseases.

DISSERTATIONS 2021



Hedda Benedicte Hoel

Inflammasome activation, gut microbiota and comorbidities in HIV and COVID-19

3. June 2021

Committee:

1. opponent: Professor Magnus Gisslen, University of Gothenberg, Sahlgrenska Hospital, Sweden 2. opponent: Associate Professor Bjørn Blomberg, University of Bergen, Haukeland University Hospital 3. opponent: Professor Tone Tønjum, University of Oslo

Main supervisor: Associate Professor Marius Trøseid, University

of Oslo

Co-supervisor(s): Senior researcher Arne Yndestad; Group leader Børre Fevang

Summary of PhD project:

Despite antiretroviral treatment people with HIV still have a lower life expectancy and increased risk of non-communicable comorbidities such as cardiovascular diseases. Several mechanisms including chronic immune activation,

inflammation and traditional risk factors contribute, but exact mechanisms remain elusive. Altered gut microbiota is seen in many diseases including HIV, and lately also COVID-19. Tryptophan metabolism through the kynurenine pathway is of importance in the interplay between microbiota and the immune system. Inflammasome activation is central in the atherogenic pathogenesis, and leads to the release of the proinflammatory cytokines IL-1 and IL-18. These cytokines are tightly regulated, and markers of this activation can be analyzed in plasma.

This thesis aimed to elucidate mechanisms related to microbiota. inflammasome activation and cardiovascular involvement in the RNA viral diseases HIV and Covid-19.

The main findings were that patients that had both HIV and Type 2 diabetes had a reduced gut microbial diversity, higher levels of inflammation and a higher Kynurenine/Tryptophan ratio. Also, tryptophan metabolism was associated with endothelial dysfunction. Furthermore, in a nested case control study, markers of IL-1 activity predicted myocardial infarction in HIV patients up to 10 years before the insult, suggesting the IL-1 system could be an important target for preventive intervention.

In Covid-19 disease respiratory symptoms are most common, but the gut and heart is also affected. In a longitudinal observational study of hospitalized patients with COVID-19, those with cardiac involvement had higher levels of LPS binding Protein and IL-18 suggesting a gut-heart axis in Covid-19, possibly involving inflammasome activation, but further studies are needed.



Christiane Mayerhofer, M.D.

Targeting the Gut Microbiota in Heart Failure November 16, 2021

Committee:

1. opponent: Professor Norbert Frey, Heidelberg University Hospital 2. opponent: Adjunct Professor Ole Fröbert, Örebro University Hospital 3. opponent: Professor Anne Cathrine Staff, University of Oslo

Main supervisor: Associate professor Marius Trøseid, Section of **Clinical Immunology and Infectious** diseases

Co-supervisor(s): Associate professor Kaspar Broch and Professor Lars Gullestad, Department of Cardiology, and Professor Johannes R. Hov, RIIM

Summary of PhD project:

Although the past decades have seen discoveries that have turned heart failure (HF) into a preventable and partly treatable condition, the syndrome of the failing heart remains incompletely understood. Several components, such as hemodynamic stress, neuroendrocine activation and inflammation, have been implicated in the progressive deterioration of cardiac function that occurs in HF. Inflammation is of particular interest in this case. Elevated levels of several pro-inflammatory mediators are closely associated with worsening of HF.

Recent research has suggested that the gut microbiota may play a role for the health of the host. The gut microbiota has been linked to various diseases, including HF. In patients with HF, intestinal wall edema due to systemic congestion and reduced intestinal blood flow may increase bacterial translocation into the circulation and induce cytokine production, which is in turn associated with disease progression. In this work, Mayerhofer and colleagues have investigated the gut microbiota in patients with HF and healthy controls through the analysis of fecal and plasma samples. For bacterial analysis, segments of the 16S rRNA marker gene were amplified and submitted to next-generation sequencing. Mayerhofer and colleagues found that the gut microbial profile in patients with chronic heart failure differs from that of healthy controls, and that by-products of microbial metabolism, such as short-chain fatty acids and secondary bile acids, may be relevant for clinical outcomes. They also investigated associations between dietary habits and the gut microbiota, where they found that gut bacterial richness and composition were associated with fiber intake, and that the microbial-dependent metabolite trimethylamine-N-oxide was associated with meat intake. Furthermore, they designed a proof-of-concept trial to target the gut microbiota to improve cardiac function in patients with HF.



Cand.med. Natalie Lie Berntsen

The role of natural killer T cells in biliary immunology and disease June 4, 2021

Committee:

opponent: Professor Ye Htun
 Oo, University of Birmingham, UK
 opponent: Professor Susanna
 Cardell, University of Gothenburg,
 Sweden

3. opponent: Professor Jan Terje Andersen, University of Oslo

Main supervisor: Espen Melum, University of Oslo

Summary of PhD project:

The etiology and pathophysiology of cholangiopathies are mostly unknown and their disease courses are often chronic and progressive due to limited treatment options. The biliary anatomy limits the accessibility to the bile ducts in experimental models and complicates study of biliary immunopathology. The purpose of this thesis was to study the regulatory mechanisms in biliary inflammation, with an emphasis on the role of natural killer T (NKT) cells and the role of lipid antigen presentation in the bile ducts.

We first established a novel bile duct injection model in mice to access the bile ducts for in vivo study of biliary immunopathology. This model may be valuable in future studies of normal biliary physiology and different pathophysiological disease mechanisms as it was well tolerated and easily reproducible. NKT cells are activated by lipid antigen presentation by the CD1d-molecule. Cholangiocytes function as antigen presenting cells (APCs) with CD1d-dependent activation of NKT cells in vitro and we hypothesized that this immunoregulatory pathway is important in the bile ducts. To explore this, we first demonstrated that intrabiliary injection of the NKT cell-activating agent oxazolone in wild type mice caused an acute cholangitis with activation of NKT cells. Cd1d^{-/-} mice that lack NKT cells and wild type mice pretreated with antibody blocking of CD1d were protected from disease. These findings implicate that cells in the bile ducts function as APCs in vivo and activate NKT cells in a CD1d-restricted manner.

Finally, we demonstrated the presence of NKT cell-activating antigens in bile from patients with various liver diseases. This may be of importance in biliary immunopathology.

As NKT cells are potent immunomodulators that can act both protective and detrimental in disease, future studies should aim to elucidate this biliary immune pathway as it may expose potentially new therapeutic approaches in cholangiopathies.

Immune regulation in atherosclerosis and other cardio metabolic diseases



In front: Turid M Pedersen, Ellen Lund Sagen, Bente Halvorsen, Ana Quiles Jimenez 2nd row: Håvard Foyn, Camilla Huuse, Kari Otterdal, Helene Grannes 3rd row:. Knut Husø Lauritzen, Tuva Børresdatter Dahl, Mieke Louwe, Sarah Murphy, Azita Rashidi Back: Vigdis Bjerkeli, Sverre Holm, Kuan Yang

GROUP MEMBERS IN 2021

GROUP LEADER: **Professor Bente Halvorsen,** PhD b.e.halvorsen@medisin.uio.no

ASSISTING GROUP LEADERS: Mieke Louwe, PhD m.c.louwe@ous-research.no

Sverre Holm, PhD Sverre.holm@ous-research.no RESEARCHERS: **Professor Pål Aukrust,** MD, PhD paukrust@ous-hf.no

Trine Ranheim, PhD trine.ranheim@rr-research.no

Ida Gregersen, PhD ida.gregersen@medisin.uio.no

Øystein Sandanger, MD, PhD oystein.sandanger@rr-research.no

Tuva Børresdatter Dahl, PhD t.b.dahl@medisin.uio.no

POST DOCS: Xiang Yi Kong, PhD x.y.kong@medisin.uio.no

Knut Husø Lauritzen, PhD k.h.lauritzen@ous-research.no

Maria Belland Olsen, PhD m.b.olsen@ous-research.no

Håvard Foyn, PhD havard.foyn@medisin.uio.no

Kuan Yang, PhD kuan.yang@medisin.uio.no

Ana Quiles Jimenez a.m.t.q.jimenez@studmed.uio.no

PHD STUDENTS:

Tom Rune Karlsen, MD t.r.karlsen@medisin.uio.no

Camilla Huse, MSc camilla.huse@studmed.uio.no

Helene Grannes, MSc helene.grannes@ous-research.no

Sarah Murphy, MSc sl.murphy@hotmail.com

ENGINEERS: Turid Margrethe Pedersen, BSc t.m.pedersen@medisin.uio.no

Ellen Lund Sagen, BSc ellen.lund.sagen@rr-research.no

Vigdis Bjerkeli, BSc vigdis.bjerkeli@medisin.uio.no

Azita Rashidi, BSc azita.rashidi@rikshospitalet.no

Jonas Øgaard, BSc jonas@ogaard.no

Ylva Schanke, MSc ylva.schanke1995@gmail.com

SENIOR CONSULTANTS: Karolina Ryeng Skagen, MD, PhD kskagen@oushf.no

Mona Skjelland, MD, PhD moskje@oushf.no

About the group

The overall research focus of our group is on cardiovascular disease and related metabolic diseases such as diabetes, obesity and fatty liver which are major causes of morbidity and mortality worldwide. More specifically, atherosclerosis is a condition characterized by a chronic inflammatory phenotype, while myocardial infarction and stroke, the direct consequences of atherosclerosis, are acute inflammatory conditions. These disorders have many common features, such as dyslipidemia and inflammation. By studying these processes using a translational approach, where we connect basic research and clinic, we want to build a foundation for the development of new diagnostics and treatment for these diseases. Our research group works at the intersection between molecular biology and biochemistry, and cardiovascular, cerebrovascular and endocrine medicine. Our overall goal is to uncover new therapeutic goals and biomarkers. The group uses a wide range of methods, ranging from analysis of patients blood and tissue samples, to studies in genetically modified mice using advanced cell and molecular biology. The group consists of persons with different backgrounds and includes doctors, nutritionists, biochemists, molecular biologists and engineers. This interdisciplinary competence is a great strength of our research group.

Activity in 2021

As for all other parts of society, also our research has also this year been influenced by the Covid-19 pandemic. The pandemic results in new research opportunities, as we are involved in the analysis of NorSolidarity, the Norwegian part of the WHO-initiated treatment study of Covid-19 patients. Sequencing and metabolic mapping of the patients are key tasks for personnel in our group and some of the first results indicate that critical Covid-19 is associated with distinct leukocyte phenotypes and transcriptome patterns. The biobank with material from Covid-19 patients will in the coming years prove to be valuable for further understanding of the pandemic.

Despite much focus and effort has been dedicated to these tasks, we

have also been able to pursue our regular research ranging from work on human mutations in the Sigirr genes, the role of complement in atherosclerosis, and deciphering the role of ENDOV. Below are some selected examples from advances in some of our projects during 2021: T cells in obesity We investigate T cell function in metabolic regulation during obesity development to seek new treatment options. T cells can modulate macrophage function and adipocyte differentiation, which affects energy storage and utilization, leading to healthy or dysregulated metabolism. In 2021 we have performed several advanced animal studies leading us closer to pinpoint important mechanisms of how T cells affect whole body metabolism. EU- projects We are actively participating in two EU projects. During 2021, AtheroMacHete, a long lasting project aiming to decipher the heterogeneity of macrophages in atherosclerotic plaques and to determine different functions of the cell types their contribution to disease development came to an end. Another project, PainFact, has the objective to investigate the connection of chronic pain, pain sensitivity and development of cardiovascular disease. In 2021 we conducted a large scale animal study to provide data and further material for the whole consortium.


Complications of the Covid vaccines. During spring 2021, Norway and Denmark stopped the ChAdOx1 nCoV-19 vaccination after several reported cases of vaccine-induced syndrome of severe thrombosis and thrombocytopenia with fatal outcome. Through an intensive collaboration with other groups at the hospital, we were heavily involved in this work, which resulted in a high impact paper that was well received in the scientific community.

Samples from vaccineinduced immune thrombotic thrombocytopenia (VITT) patients allowed us to investigate mechanisms in this severe syndrome and we report immune complexes (ICs) with multi-pathway triggers, innate immune response cytokines, activation of neutrophils in the blood, and extensive formation of neutrophil extracellular traps (NETs) surrounded by IgG in a thrombus ectomized from the sagittal sinus vein. Our results shed light on the underlying mechanisms in this rare adenoviral vector vaccine-induced syndrome of severe thrombosis and thrombocytopenia and suggest that antibody-mediated thrombus formation in VITT patients is accompanied by a massive innate immune activation with particular

activation of neutrophils, at least partly induced by IC-mediated mechanisms with NET formation as a major pathogenic event. Complement activation in cardiovascular disease. Since a couple of years, we are interested in the role the complement pathway plays in cardiovascular disease. By using the biobank of our consultant Mona Skjelland we were able to measure that the complement system is activated in patients with carotid atherosclerosis. Furthermore, we published a paper on a partial activation of this system in heart failure patients.

The role of DNA repair enzymes in cardiovascular disease. For many years we have been studying the DNA Glycosylase, Neil3 and its relation to development of atherosclerosis. During 2021 we have extended our findings in this field by demonstrating that mice deficient in Neil3 have increased gut permeability, which contributes to a pro-atherogenic metabolic phenotype. These findings further demonstrate that Neil3 have functions beyond the traditional role in DNA damage repair.

In another project focusing on DNA damage and cardiovascular disease, we published evidence of a pathophysiological mechanism that connects mitochondrial DNA damage to cardiac dysfunction via reduced NAD+ levels and loss of mitochondrial function and communication. Using a transgenic model, we demonstrate that high levels of cardiomyocyte mtDNA damage cause a reduction in NAD+ levels due to extreme DNA repair activity, causing impaired activation of NAD+-dependent SIRT3, and ultimately mitochondrial dysfunction.



Linical immunology and infectious diseases



From left: Ingvild Nordøy, Børre Fevang, Magnhild Eide Macpherson, Kari Otterdal and Silje Jørgensen.

GROUP MEMBERS IN 2021

GROUP LEADER Børre Fevang, MD, PhD borre.fevang@medisin.uio.no

RESEARCHERS Ingvild Nordøy, MD, PhD ingvild.nordoy@ous-hf.no

Silje Fjellgård Jørgensen, MD, PhD s.f.jorgensen@studmed.uio.no Magnhild Eide Macpherson, MD, PhD m.e.machperson@studmed.uio.no

JUNIOR RESEARCHERS Mai Sasaki Aanensen Fraz, MD maiaa@ous-hf.no

ASSOCIATED RESEARCHERS: Hedda Hoel, MD hedda_hoel@hotmail.com

Stig S Frøland, MD, PhD s.s.froland@medisin.uio.no

RESEARCH PROFILE

The research group focus on immunopathogenesis in primary and secondary immunodeficiency such as Common variable immunodeficiency (CVID) and HIV and selected infectious diseases, in particular the study of chronic inflammation characterizing these disorders. The aim is to improve the understanding of disease mechanisms and to discover new targets for therapeutic intervention. The group works in a translational setting combining close contact to the clinic, in particular Section of Clinical Immunology and Infectious Diseases at OUH, with access to a wide range of immunological methods through extensive collaboration with other groups. Chronic inflammation is a common feature of both immunodeficiencies and many infectious disorders. While inflammation is vital to the clearance of both invading microbes and potentially malignant cells a continued or exaggerated response will further compromise the patient's health. Identifying the factors leading to such an exaggerated response will potentially enable clinicians to modify the inflammatory response of the single patient with agents targeting anything from intracellular signaling pathways to intercellular cytokine networks and microbiota. The group is currently working with several projects, including:

Immunopathogenic mechanisms • in CVID – a disease model for autoimmunity and persistent inflammation. Our group has for a long time used primary immunodeficiency in the form of CVID as a model for studying the immune system. In recent years we have been focusing on the interaction between gut microbiota, gut mucosa and local (intestinal) and systemic inflammation. Magnhild Eide Macpherson has defended her PhD thesis that includes both the modulation of gut microbiota with rifaximin in CVID-patients and an exciting investigation into the anti-inflammatory effect of HDL in the same patients. This latter work is extended into a Post doc project for Silje Fjellgård Jørgensen that started up in 2019 and will include in-depth studies of

epigenetic changes in gut mucosa from CVID-patients. We have started a new project focusing on granulomatouslymphocytic interstitial lung disease (GLILD) in CVID where Mai Sasaki Aanensen Fraz has looked into differences between patients with stable and progressive disease. This project will include collaboration with several Nordic centers with our research group leading the network.

Targeting the NLRP3 inflammasome in HIV infection. The research institute has a strong track record on HIVresearch and this has been continued with Hedda Hoel's PhD project that have looked at the NLRP3 inflammasome as a driving force of the systemic inflammation seen in HIVinfected patients. Hoel successfully defended her PhD in June, with a thesis that also included work on Covid-19. The NLRP3 inflammasome has been studied in cardiovascular disease by other groups at our institute, and the current project is an excellent example of how immunological insight gained from the study of one disease can be applied to new diagnoses. The project is led by

Marius Trøseid who is also the main supervisor.

Functional consequences of novel genetic variations in primary immunodeficencies and immune dysregulation (FUNPID). High-throughput sequencing has revolutionized the diagnostics of primary immunodeficiencies, giving a definite genetic diagnosis in complicated clinical cases. However, novel genetic v ariations of uncertain significance tend to show up and in close collaboration with established partners at Oslo University Hospital and the University of Oslo we have established a researchbased diagnostic pipeline for these patients. These findings give us an extraordinary opportunity to characterize both new disease entities and new immunologic mediators. We are currently looking into a family with a possible gain-offunction mutation in IL-1R8.

FUNDING

The group is currently mainly funded through grants from the South-Eastern Norway Regional Health Authority but has also funding from the Anders Jahre foundation, Unifor and the Odd Fellow foundation.



Inflammatory biomarkers in cardiovascular and metabolic disease



Cristina Olarescu, Camilla Maria Falch, Kristin Astrid B. Øystese, Tove Lekva, Merisa Abusdal, Luxmiga Tharmarajah Thor Ueland, Maria Walewska, Kristin Godang, Annika E. Michelsen

GROUP MEMBERS IN 2021

GROUP LEADER Thor Ueland, PhD thor.ueland@medisin.uio.no

RESEARCHERS **Tove Lekva**, PhD Tove.lekva@ous-research.no

Annika Elisabet Michelsen, PhD Annika.michelsen@ medisin.uio.no

POST DOCS **Søren Beck Jensen,** PhD Søren.beck.jensen@ ous-research.no Mashhood Ahmed Sheik, PhD Mashhood.ahmed.sheik@ous-research.no

Hilde Margrethe Norum hnorum@ous-hf.no

ASSOCIATED MEMBERS Cristina Olarescu, MD, PhD, Researcher n.c.olarescu@medisin.uio.no

Kristin A.B. Øystese MD, PhD, Researcher k.a.b.oystese@medisin.uio.no

Kristin Godang, bioengineer kgodang@ous-hf.no

Kjersti Normann Markussen, MSc, bioengineer k.r.normann@medisin.uio.no Maria Walewska, MSc, bioengineermaewal@ous-hf.no

Linn Olsen, MSc, bioengineer inngo_91@hotmail.com

Andrine Lindseth, MSc, bioengineer andrineml@gmail.com

Camilla Maria Falch, MD, Phd student c.m.falch@studmed.uio.no

Merisa Abusdal MSc, PhD student merabu@ous-hf.no

Luxmiga Tharmarajah, luxmiga.tharmarajah@ medisin.uio.no

RESEARCH PROFILE

Many disease states are associated with low-grade chronic inflammation that may result in changes in inflammatory proteins in biological fluid such as serum and plasma. Measurement of these biomarkers may therefore be useful for detecting diseases before they present and/ or offer information on the mechanisms of disease and treatment targets, or be helpful in evaluating treatment responses and predicting outcomes.

A corner stone in our research is the close collaboration with the Department of Cardiology, and evaluation of biomarkers in heart failure, acute coronary syndromes and aortic stenosis. Biomarkers reflect a wide range of inflammatory processes in the patients and can further predict adverse outcome and treatment responses.

We are evaluating the impact of systemic inflammation in pregnancy on future cardiovascular and metabolic risk together with the Department of Obstetrics. The project "Regulation of non-coding RNAs in preeclampsia (PE) and impact on future cardiovascular risk" was started in 2020 by Tove Lekva with grants from the Norwegian Health Association in collaboration with the Department of Obstetrics, Norwegian Institute of Public Health and the Department of Cardiology. Our hypothesis is that non-coding RNA is crucial for both development of PE and later development of cardiovascular disease. Hopefully our research will lead to an early prediction and better monitoring of this condition, in addition to possible new treatment opportunities, and more understanding of the mechanisms of non-coding RNA

in the development of preeclampsia and cardiovascular disease.

The endocrine unit is a part of the research group. The main research focuses on the molecular characterization of the pituitary adenomas and finding novel biomarkers to predict the aggressiveness and recurrence, or the response to medical treatment. In addition, we carry several projects on the role of the adipose tissue and bone on the glucose metabolism and cardiovascular risk in different endocrine diseases.

Severe mental disorders like schizophrenia and bipolar disorders are major contributors of morbidity globally and is associated with both cardiovascular and cancer disease. Together with the Norwegian Centre for Mental Disorders Research (NORMENT) we have for more than 10 years analyzed levels of inflammatory molecules in circulation and demonstrated dysregulation of immune cells and endothelial cells. More recently the use of induced pluripotent stem cell (iPSC) models have enabled more mechanistic studies of how brain cells function in mental disorders.

The newly initiated ALPHA2PREVENT will study if delirium can be prevented in patients undergoing open heart surgery. All five Norwegian heart surgery centers participate and patients will be randomized to receive a_2 -adrenergic agonists or placebo. Biomarkers in plasma reflecting neuronal damage will be measured and related to possible development of delirium during the first week post-operatively, but also to declining cognitive and motoric function, and mortality during the next six months. We have an ongoing strong collaboration with TREC, a translational research center at the University of Tromsø, focusing on patient-oriented and population-based research to reveal new risk factors and mechanisms for the formation of venous thrombosis.

In addition, we have strong collaborations with other clinical research, national and international projects.

EXAMPLES OF ACTIVITY IN 2021

Also in 2021 our attention has been drawn to the COVID-19 pandemic, resulting in several published papers focusing on biomarkers associated with poor prognosis in hospitalized patients. This work is in collaboration with other research groups at RIIM as well as national and international collaborating hospitals and research units

We have continued our effort to identify biomarkers that give useful clinical information on prognosis in patients with cardiovascular disease, but also exciting data in pathophysiological context. In patients with precapillary pulmonary hypertension, a progressive pulmonary vascular disease that can lead to right ventricular failure and subsequent death, we found marked upregulation in circulating levels of several Wnt proteins, and strong associations with long-term poor prognosis. In particular, dysregulation of the Wnt ligand Wnt5a and the secreted endogenous antagonist DKK3 could be implicated in the pathogenesis of precapillary PH.

When investigating PE patient materials we found signs of

dysfunctional telomerase complex and low levels of the long noncoding RNA "TERC" in leukocytes, in addition to elevated telomere associated senescence markers in plasma. The work is progressing with other interesting non-coding RNAs being investigated in leucocytes as well as in plasma extracellular vesicles from these patients.

We have recently described TGF-BR3L - an uncharacterised pituitary specific membrane protein detected in the gonadotroph cells in non-neoplastic and tumour tissue. During the last year, in addition to performing a RNA seq study in tumour samples from patients, we have carried out in vitro studies in mouse gonadotroph cells to further search for the role of TGFBR3L.

In the metabolic research project we have measured circulating adipo- and cytokines in patients with acromegaly and identified novel biomarkers of diseases activity.

Neuron specific enolase (NSE) is an enzyme participating in the glucose metabolism of the brain. Increased levels in plasma is considered a marker of brain injury or degenerative disorders, but on the contrary decreased levels might reflect immature neuronal development. Our study provides further support of a neurodevelopmental rather than a neurodegenerative mechanism in severe mental illness







From left: Mikal J Hole, Sajan Raju, Liv Wenche Thorbjørnsen, Johannes R Hov, Kristian Holm, Peder Braadland, Petra Hradicka (back), Hanne Guldsten (front), Marian Maseng, Beate Vestad, Simen H Hansen, Katrine Engesæter, Brian Chung. Photo: private

GROUP MEMBERS IN 2021

GROUP LEADER Johannes R. Hov, M.D. Ph.D. j.e.r.hov@medisin.uio.no

POST DOCS Martin Kummen, M.D. Ph.D. martin.kummen@medisin.uio.no

Brian Chung, Ph.D. b.k.chung@medisin.uio.no

Georg Schneditz, M.Sc. Ph.D. georg.schneditz@medisin.uio.no

Peder Braadland, M.Sc. Ph.D. pbraadland@gmail.com

Petra Hradicka, M.Sc. Ph.D. petra.hradicka@medisin.uio.no

Beate Vestad, M.Sc. beate.vestad@studmed.uio.no

PHD STUDENTS Amandeep Kaur Dhillon, M.D. a.k.dhillon@medisin.uio.no

Lise Katrine Engesæther, M.D. lisek78@hotmail.com

Mikal J. Hole, M.D. m.j.hole@studmed.uio.no

Simen Hyll Hansen, M.Sc. s.h.hansen@medisin.uio.no

Christopher Storm Larsen, M.D. christopher@storm-larsen.no

Maria Maseng maria@bio-me.com NETWORK/LAB ADMINISTRATOR Hanne Guldsten, M.Sc. hanne.guldsten@medisin.uio.no

BIOINFORMATICIANS Kristian Holm, M.Sc. kristian.holm@medisin.uio.no

ENGINEERS Liv Wenche Thorbjørnsen, B.Sc. (associated) liwtho@ous-hf.no

ASSOCIATED RESEARCHERS **Peter Holger Johnsen,** M.D., Ph.D. allemaahaepost@hotmail.com

Marius Trøseid, M.D. Ph.D. troseid@hotmail.com

Trine Folseraas, M.D. Ph.D. trine.folseraas@medisin.uio.no

Marit M Grimsrud, M.D. m.m.grimsrud@medisin.uio.no

Sajan Raju, M.Sc. Ph.D.

sajan.raju@medisin.uio.no

Silje Jørgensen, M.D. Ph.D. s.f.jorgensen@medisin.uio.no

RESEARCH PROFILE

The projects in the genomics and metagenomics group aim to characterize and understand how the human genome and the gut microbiome influence inflammatory disease. We do this by applying modern genotyping and sequencing technologies, as well as metabolomics. Increasingly, experimental approaches in vitro and in vivo (mouse models) are also relevant.

Our main interest is primary sclerosing cholangitis, a disease of the bile ducts of the liver, but we are also involved in research in multiple other conditions relevant for the institute, including heart failure and immunodeficiencies. Our main human materials are blood and fecal samples, which we use for genetic (microbiome) and/or metabolomic analyses, but we are also establishing animal models of bile duct disease in the germ-free unit, in collaboration with Melum group.

In 2021, the final version of our first study of full metagenome sequencing (i.e. the study of all microbial genes) was published in Gastroenterology. We found evidence that microbial metabolism of essential nutrients is altered in PSC, with deficiency of vitamin B6 potentially of microbial origin as a particularly interesting topic. We follow up on these to establish the clinical impact of vitamin B6 in PSC and we have now received a grant to set up a clinical trial focusing on translational aspects of vitamin B6 supplementation. This represents an example on how we work to identify and potential treat altered microbial functions, defining their clinical impact as biomarkers or in therapy. We are applying this methodology also on recurrence of PSC after liver transplantation, which is a significant clinical problem. This is the underlying idea of the ERC Starting Grant project StopAutoimmunity, which directs many of the priorities in the group. With increasing data size and complexity, we increasingly depend on bioinformatics and statistics. In our IBD focused projects, where we have used 2021 to perform microbiota profiling of >1000 samples in collaboration with the Inflammatory Bowel Disease in South-Eastern Norway 3 study, we can now apply more advanced bioinformatics and e.g. artificial intelligence to improve the yield from big data from microbiome or metabolome analyses.

The groups also work more disease independent with Clinical microbiota medicine, as part of a Strategic research area at Oslo University Hospital awarded to the group in 2019. Interventions targeting the gut microbiome to treat disease may provide evidence of causal relationships between the gut microbiome and disease. In 2021, MD Cristiane Mayerhofer (cosupervised by group leader Hov) defended her thesis "Targeting the Gut Microbiota to Treat Heart Failure" on this topic. Also in 2021, a unit and donor bank for fecal microbiota transplants was formally established at Department of Transplantation. Finally, the annual National Microbiota conference was a success, this time in a hybrid format.

FUNDING

The people in the group were in 2021 funded by one ERC Starting

Grant, five PhD or postdoc grants and one network grant from Regional Health Authorities of South Eastern Norway, one PhD student following an industrial PhD scheme (funded by Research Council of Norway), one Strategic research area grant in Oslo University Hospital, in addition to Canica, funding one bioinformatician, and Nordforsk. In a collaboration with the Experimental group and partners from the Baltic area (driven from Lithuania) we also received from 2021 funding from the EEA Baltic research funds, which will fund one post doc starting early 2022.

KEY NATIONAL AND INTERNATIONAL COLLABORATORS

Locally, the group has extensive collaborations ongoing within NoPSC and the Research Institute of Internal Medicine, multiple clinical research groups (including in particular the IBD group at the Ullevål campus) as well as pathology and radiology. Regionally, the group has been working in the ReMicS network (Regional research network for clinical Microbiota Science), with Hanne Guldsten as administrator. After a digital only conference in 2020, we successfully hosted the eight national conference on gut microbiota as a hybrid event in November 2021.

Internationally, we continue strong collaborations both within and outside the International PSC Study Group, with the currently strongest links to Swedish and German groups.





From left: Markus Jördens, Espen Melum, Anna Frank, Enya Amundsen-Isaksen, Kari Otterdal, Kathrine Sivertsen Nordhus, Tine Simensen Oldereid, Xiaojun Jiang.

GROUP LEADER

Espen Melum, MD, PhD espen.melum@medisin.uio.no

SENIOR SCIENTISTS Xiaojun Jiang, MSc, PhD xiaojun.jiang@medisin.uio.no

Kari Otterdal, MSc, PhD kari.otterdal@ous-research.no

Brian Chung, PhD b.k.chung@medisin.uio.no

POST DOCS Kathrine Sivertsen Nordhus, MSc, PhD k.s.nordhus@medisin.uio.no Anna Frank, MSc, PhD anna.frank@medisin.uio.no

Elisabeth Schrumpf, MD, PhD el.schrumpf@gmail.com

PHD STUDENTS Natalie Lie Berntsen, MD lauravalestrand@gmail.com

Laura Valestrand, MD lauravalestrand@gmail.com

Fei (Freeman) Zheng, MD Zheng.fei@medisin.uio.no

Tine Simensen Oldereid, MD tine.oldereid@gmail.com

Markus Jördens, MD m.s.jordens@studmed.uio.no

CORE STAFF **Oda Helgesen Ramberg,** MSc, Lab. Manager (From April 1st) odaram@ous-hf.no

Anne Pharo, BSc, Lab. Manager (Until April 1st) anphar@ous-hf.no

Jonas Øgaard, BSc, Technician jonas.ogaard@medisin.uio.no

Enya Amundsen-Isaken, MSc, Technician enya.amundsen-isaksen@medisin. uio.no The experimental liver research group is focusing on experimental and translational studies related to primary sclerosing cholangitis (PSC). Our laboratory activities take place at the Research institute of Internal Medicine. In 2021 the group consisted of the group leader, three senior researchers, three postdocs, five PhD students, the lab manager, one full-time technician and one part-time technician. Following Anne Pharo's retirement, Oda Helgesen Ramberg took over the lab-manager responsibility. The main aim of our research is to understand mechanisms regulating cholangitis with a clear focus on immunology and the interaction of the immune system with the microbiome. In 2021 our use of techniques from regenerative medicine further increased and we also started using sequencing-based methodologies. Together with patient material, animal models and in vitro assays these additional techniques give us a comprehensive and complete scientific toolbox for achieving our aims.

During the last years one of our major lines of research has been to clarify the regulatory role of unconventional T-cells in bile duct inflammation and in 2021 we published a report demonstrating the presence of antigens activating natural killer T (NKT)-cells in bile. Similarly, we also demonstrated in another project that antigens for mucosal associated invariant T (MAIT)-cells are also present in bile and are defined by the microbiome. The role of the immune system during cholestasis has been a key interest in the team focusing on NKT-cells and in 2021 we expanded these projects by investigating the temporal and spatial development

and specifically the contribution of the immune system using tissue transcriptomics. Another major topic of our immunology studies has been the role of CD100, which we have found to regulate cholangitis in a familiar form of PSC, and in 2021 a large collaborative paper reporting on a novel mutation in CD100 causing disease in mice and humans were published in Science Translational Medicine. In our studies using germ-free animals we have performed a range of large animal experiments to evaluate the effect on bacterial metabolites on immune system development. To aid the characterization of immune cells from these mice we have started using high-dimensional flowcytometry with 25-colors using the BD Symphony located at the flow-cytometry core facility. The organoid and bile-duct-on-a-chip projects were further strengthened last year by the recruitment of Enya Amundsen-Isaksen as an engineer and the recruitment for the first postdoc in the Research Council of Norway funded project DUCTchip was initiated at the end of the year.

A major event for the group was the excellent defense and celebration of Natalie Lie Berntsen's thesis on June 4th with the title *"The role of natural* killer T cells in biliary immunology and disease". Professor Ye Oo from the University of Birmingham acted as the first opponent and Professor Susanna Cardell for the University of Gothenburg as the second opponent, and their complementary background in NKT-cells, immunology in general and hepatology led to a very interesting discussion. After being awarded a combined position with research and clinical work from her department, previous PhD student


Elisabeth Schrumpf rejoined the group to work on unconventional T-cells in our ongoing projects, while at the same time developing her own research agenda related to unconventional T-cells and skin inflammation. 2021 also marked the well-deserved retirement of lab-manager Anne Pharo, who has been instrumental in establishing all current methods in the group and especially those related to experimental animal models. Although Anne will be greatly missed by all group-members, she leaves a strong and solid foundation for smooth running of the lab that we will build on in the years to come. We wish her a very happy retirement.

In June the INFLAMMABILE grant was funded by the Research Council of Norway grant with 12 mill NOK. In this project we will examine bile duct inflammation in PSC patients and mouse models at different time points using spatial sequencing and 3D immunohistochemistry. The grant was a collaboration with Brian Chung in the genomics group at NoPSC and the grant now funds a senior scientist position in the experimental group that Brian started in December. Markus Jördens joined the team working on sequencing based techniques in September as a PhD student funded by the German Krebshilfe foundation and his project will also encompass examination of the spatial transcriptome of cholangiocarcinoma.

📥 Haemostasis, Thrombosis, and Vascular Biology Research



From left: Adelheid Holm, Nina Haagenrud Schultz, Pål André Holme, Ragnhild J. Måseide, Christian Qvigstad and Ruth Elise Dybvik Matlary.



From left: Saphira Felicitas Baumgarten, Marianne Seierstad Andresen, Marie-Christine Mowinckel, Per Morten Sandset, Benedicte Stavik, G iacomo Roman, Maria Eugenia Chollet Dugarte, Anindita Bhattacharya, Xue Yan Cui.

MEMBERS:

GROUP LEADER Benedicte Stavik, MSc, PhD benedicte.stavik@ous-research.no

PRINCIPAL INVESTIGATORS: Per Morten Sandset, Professor, MD, PhD p.m.sandset@medisin.uio.no

Pål André Holme, Professor, MD, PhD pholme@ous-hf.no

RESEARCHERS Xue-Yan Cui, MD, PhD x.y.cui@medisin.uio.no

POST DOCS Maria Eugenia Chollet, MD, PhD m.e.c.dugarte@ous-research.no

Anindita Bhattacharya, MSc, PhD anindita.bhattacharya@ medisin.uio.no

Nina Haagenrud Schultz, MD, PhD nisc@ahus.no Christian Qvigstad, MD, PhD chrqvi@ous-hf.no

PHD STUDENTS Saphira Felicitas Baumgarten, MSc s.f.baumgarten@medisin.uio.no

Ragnhild J. Måseide, MD ragmas@ous-hf.no

Ruth Elise Dybvik Matlary, MSc r.e.d.matlary@studmed.uio.no

ENGINEERS Marianne Seierstad Andresen, MSc, PhD Marianne.Andresen@ ous-research.no

Marie-Christine Mowinckel, MSc UXMAOW@ous-hf.no

Stine Bjørnsen, BSc stine.bjornsen@medisin.uio.no

STUDY COORDINATORS Adelheid Holm adholm@ous-hf.no Vilma Naujokaite vilnau@ous-hf.no

ADMINISTRATIVE COORDINATOR Ann Døli UXNNDL@ous-hf.no

ASSOCIATED RESEARCHERS Geir E. Tjønnfjord, Professor, MD, PhD gtjonnfj@ous-hf.no

Heidi Glosli, MD, PhD hglosli@ous-hf.no

Nina Iversen, MSc, PhD UXNAIV@ous-hf.no

Mari Tinholt, MSc, PhD matinh@ous-hf.no

Web: https://www.ous-research.no/ stavik/

Twitter: @CTHR_ous

Facebook: Centre for Thrombosis and Haemostasis Research (CHTR) at Oslo Univ Hospital

Research profile Sandset/Stavik:

"Coagulation Factors: Role in the Development of Thrombosis, Inflammation and Cancer"

The main goal of this research group is to identify how and why coagulation proteins contribute to or prevent disease, and to utilize this knowledge to improve patient care.

Blood coagulation is important for maintaining a healthy blood flow and can contribute to disease in several ways: 1) Anomalies in coagulation proteins cause pathological bleeding or thrombosis. 2) Common diseases such as infarctions, sepsis (a systemic inflammatory reaction), and cancer are manifested by thrombotic complications. 3) Coagulation proteins facilitate progression of inflammation and cancer independent of blood coagulation.

Deeper knowledge about the biology of coagulation proteins is therefore important not only in the care for haemostatic disorders, but also in preventing the morbidity and mortality of other common diseases.

We therefore conduct basic, translational, and clinical research with focus on gene mutations, molecular and biological activities and haemostatic function in in vitro and in vivo systems and in ex vivo samples.

Activity in 2021:

Coagulation factor deficiency and liver cell models

Inherited deficiency in coagulation factor (F) VII can cause mild and severe bleeding in affected individuals. The deficiency is caused by mutations in the corresponding F7 gene that results in reduced or diminished activity if the factor or inhibitor in plasma. FVII is produced in the liver and secreted to plasma and we have therefore utilized stem cell differentiation techniques to generate stem cell derived livers cells and organoids in the lab to model production and secretion. In one project we have been investigating the possibility to correct the F7 gene mutation with

CRISPR-CAS9 gene editing, using patient-derived stem cells and in 2021 we got additional funding for moving this project into the pre-clinical stage. In another project, we are using the same liver cell models to investigate the molecular cause of antithrombin (AT) deficiency, a deficiency in the coagulation inhibitor AT due to a mutation in the corresponding gene that cause thrombotic events.

Drug repurposing

Drug repurposing has become a valuable tool to find new treatments to various diseases with low cost and little time. Previous findings in our lab indicated that an approved drug was able to increase the activity of mutated FVII. We therefore performed a larger screen using >1000 FDA approved drugs to identify potential compounds. The screen identified two hits, and we are now in the process of confirming these in *in vitro* and *ex vivo* studies.

Coagulation proteins in atherosclerotic disease

Atherosclerosis is an inflammatory disease that culminates in thrombotic complications. Using a biobank of human carotid plaques, we are looking into the presence of coagulation factors inside the plaque and investigate their potential role in regulating inflammation and plaque development. The aim is to identify regulatory targets that can reduce the inflammatory burden and, potentially, be beneficial in attenuating atherothrombosis.

Haematological malignancies The coagulation factor inhibitor Tissue Factor Pathway Inhibitor (TFPI) has been shown to play a role in cell migration, at least partly by regulating CXCLR4 receptor levels. Chronic lymphocytic leukaemia (CLL) is the most common leukaemia in the western world and CXCLR4 is considered a major regulator of trafficking and homing of CLL cells. However, in this project we discovered that TFPI induced expression of another mitotic receptor, CXCLR7, which in turn increased the CXCL12 induced migration of the patient leukemia cells. Consistent with this we

found increased TFPI levels in plasma of according to the severity of the illness. This work was published last year in Scientific Reports. In another project, that was started up in 2021, we are using single cell sequencing to map coagulation protein expression in the bone marrow of patients with different stages of multiple myeloma (MM). These patients are prone to cancer-related thrombosis and we are looking for possible explanations in the tumour microenvironment. Preliminary data are showing promising results.

Coagulation factors and breast cancer We have in previous settings shown that oestrogens regulate the expression of several coagulation proteins and in oestrogen responsive breast tumours, oestrogen signalling plays an important role in the development of the disease. We know that breast cancer patients have increased risk of developing thrombosis and that pro-thrombotic proteins are elevated in some breast tumours. In one project, we have been investigating whether oestrogen can affect the expression of coagulation factor V (FV) in an oestrogen responsive breast cancer cell line. We found that oestrogen bind to specific sites in the promotor sequence of the F5 gene and regulate its expression. Also, through mining public databases online we found that patients with oestrogen responsive breast cancers that have high levels of FV in the tumour, are associated with prolongs survival. These findings were published last year in Thrombosis and Haemostasis.

Characterization of coagulation markers in clinical samples The group is involved in a number of clinical studies in collaboration with local and national/international clinicians and researchers and is responsible for the analysis of coagulation related biochemical markers in these studies. In 2021 we participated in a large, national study investigating haematological parameters in health care workers following COVID-19 vaccination.

Research profile Holme:

"Haemostasis and Bleeding Disorders" Our scientific interests are focused on clinical and basic aspects of normal and disturbed haemostasis in particular bleeding disorders like hereditary and acquired coagulation disorders. Oslo University hospital, Rikshospitalet is the only Haemophilia Comprehensive Care Centre in Norway and is one of the biggest haemophilia centres in the Nordic region taking care of more than 1200 persons with bleeding disorders. Several research projects are ongoing besides clinical activity.

Activity in 2021:

Moderate haemophilia Current treatment of haemophilia is predominantly guided by the severity classification. While patients with severe haemophilia are closely monitored and receive early prophylaxis, moderate and mild patients are monitored less frequently and mostly receive treatment on-demand. The group of moderate haemophilia, however, is heterogeneous with a wide variation in clinical phenotype, with some of the patients having a considerable need for factor substitution. Bleeding phenotype is not strictly correlated to the coagulation factor level, but also influenced by physical activity, presence of target joints and synovial hypertrophy, degree of arthropathy and adherence to a prophylactic regime. According to more recent thinking, haemophilia care and treatment therefore should be tailored individually. PhD student Ragnhild J Måseide has studied and evaluated the treatment and joint health in Nordic moderate haemophilia patients (haemophilia A and B) (factor level 1-<5 IU/dL) in the Nordic region to explore if they receive optimal care. The study has enrolled 145 pts. She has submitted her thesis entitled: Moderate haemophilia A and B in the Nordic countries – The MoHem study for public defence that will take part in Feb 2022. Three papers have been published from the study

Age related comobidities in haemophilia

Rates of hypertension and renal disease, as with other cardiovascular risk factors and comorbidities, are known to rise with age. In haemophilia, it appears from some reports that there is an even stronger association with hematuria and hypertension. Our group is the coordinating centre for an epidemiologic European multicentre study on behalf of the ADVANCE (Agerelated-DeVelopments-ANd-Comorbidities-in-hemophilia Working Group)

The group is interested in determining, among consecutively screened people with haemophilia (800 pts.), aged ≥40 years with a follow up period of 10 years, whether rates of hypertension and renal disease vary according to a previous history of hematuria and whether rates of hypertension/renal disease/ and other cardiovascular and malignant comorbidities vary with specific influencing factors in haemophilia. Four papers from the cross-sectional study have already been published and now further followed up in the longitudinal prospective study.

Optimizing bypassing agents. During the last years we have studied and published papers on how to optimize and tailor treatment in persons with haemophilia with or without inhibitors to FVIII and in persons with FVII deficiency. One of main objectives has been tailoring of treatment with bypassing agents (BPA) for haemophilia patients with inhibitors. Development of inhibitors is the most serious complications of haemophilia treatment today, High titre inhibitors to factor VIII and less often to factor FIX, represent a major challenge in the treatment of haemophilia A and B. The treatment of bleeds in haemophilia patients with inhibitors relies on the use of the bypassing agents, factor eight bypassing activity (FEIBA) or recombinant factor VIIa. While both therapies are effective in the majority of bleeding episodes and postoperative prophylaxis, there is a significant amount of inter individual variability when it comes to the response to therapy. During the last year emicizumab have been introduced to many of our haemophilia patients with

inhibitors as prophylactic treatment. When these persons need to undergo major surgery etc monitoring of the haemostatic effect is essential since we need to use concomitant treatment with BPA.

In haemophilia patients without inhibitors, there is a close relationship between the level of FVIII or FIX measured ex vivo and the haemostatic outcome of the patients. However, in inhibitor patients there is no such relationship using bypassing treatment as there is no established laboratory assay to monitor efficacy and optimal dosing.

We are studying the effect of bypassing agents with or without concomitant treatment of emicizumab using thromboelastography (TEG/ ROTEM) and thrombin generation test (TGA) to individualize coagulation factor concentrate usage and dosing in the home treatment program, individualize coagulation factor concentrate usage and dosing prior to and in the postoperative period, address the issue of minimum effective dose during surgery and apply these assays in the evaluation of the critically ill patient with concomitant haemostatic insufficiency. In addition, we have published that adjunct use of tranexamic acid (TXA) to BPA significantly increased the clot stability without increasing the thrombin generation and may be superior to standard treatment with BPA alone.

Reversal of factor Xa inhibitors Today there are no available, evaluated effective treatments to reverse the effect of FXa-inhibitors (direct oral anticoagulants (DOAC)). We have performed studies where the objectives were to detect the most effective haemostatic agent (activated prothrombin complex concentrate (aPCC), prothrombin complex concentrate (PCC) and rFVIIa and appropriate dose for reversal of bleeds caused by FXa inhibitors extensively used in the clinic for atrial fibrillation and treatment of venous thromboembolism. The effect was assessed mainly by the two global coagulation methods thromboelastography (TEG) and thrombin generation assay (TGA). Five papers on this subject have been published and Nina Haagenrud Schultz defended her thesis entiteled: "Oral factor Xa inhibitors: Studies on reversal of their anticoagulant effect and on their influence on primary hemostasis endothelial function and fibrinolysis." November 2019 and further studying new aspects as a post doc.

HemFitBit study- Defining Normal Activity in Hemophilia

There is a lack of knowledge regarding how physically active people with the bleeding disorder haemophilia A are compared to controls without haemophilia. This project has collected information on physical activity levels in 40 patients with haemophilia A aged 12-30 years over a 3-month period using the wearable technology 'Fitbit'. A subgroup of participants has also wear the accelerometer 'ActiGraph' in order to validate the two devices against each other.

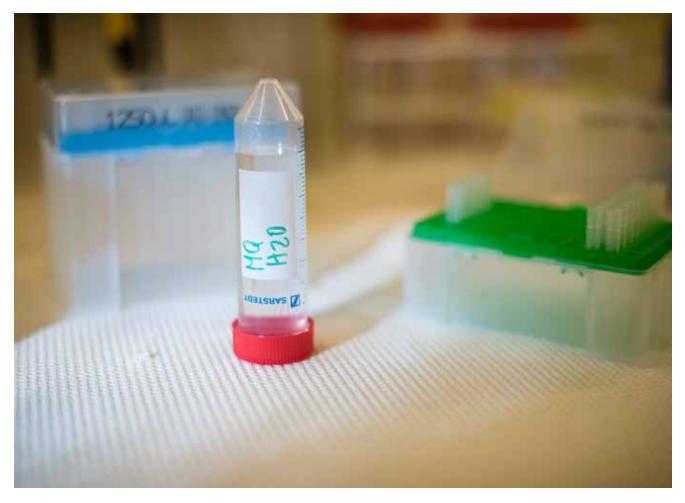
The study data are being compared with pre-existing age-, region- and season-matched controls. This information is now being analysed to see if there are any relationships between these factors and level and intensity of physical activity. One hypothesis is that the registered physical activity level can be used as a surrogate outcome measure to the number of bleeds per year (annual bleeding rate) which is currently the most utilised outcome measure, although considered an uncertain subjective endpoint. Ruth Elise Dybvik Matlary, MSc is working as a PhD student on this project.

VITT- Vaccine-induced immune thrombotic thrombocytopenia From March 2021 the group has worked extensively on the SARS-CoV-2 vaccination-related thrombotic complications and thrombocytopenia giving devastating adverse events. This has been done in close collaboration with other groups here at RIIM and Department of immunology, OUS and the Norwegian National Unit for Platelet Immunology, Division of Diagnostics, University Hospital of North Norway. This work lead to the


first main publications: Thrombosis and Thrombocytopenia after ChAdOx1 nCoV-19 Vaccination. N Engl J Med. 2021;384: 2124-30 Immune Complexes, Innate immunity, and NETosis in ChadOx1 vaccineinduced thrombocytopenia. Eur Heart J. 2021; 42:4064-72.

Immune thrombocytopenia

Parts of the group is also involved in studies on immune thrombocytopenia ITP and in the RITP trail we aimed to assess the efficacy of rituximab as compared with placebo as a splenectomy-sparing treatment in patients who were previously treated with corticosteroids. (Lancet 2015; 385: 1653–61). The follow up study PROLONG has now been ongoing for 6 years where we want to evaluate the long-term effect of rituximab and immunological changes also including a PhD project on the immunological. The group also participates in several other international and Nordic investigator-initiated research projects on bleeding disorders.



PUBLIC OUTREACH



Labprat

During 2021, three of our colleagues, Ida Gregersen, Maria Belland Olsen and Xiang Yi Kong established the podcast "Labprat". The podcast was started with a desire to reach out with research and knowledge dissemination to the general public, and that it can be used as an advertising or recruitment method for scientific and medical studies. At the same time, parts of research life and research in general that do not always appear in public is presented. It's rarely just scandals or just magical discoveries, but also a lot of trial and errors and hidden bureaucracy. The podcast is available for download from most platforms, and is already established among the most popular in its field here in Norway.

PUBLIC OUTREACH

Altrapolica Onsdag 5. mai 2021

Debatt & meninger 29

Replikk Næringsutvikling og statens rolle

I Aftenposten 3. mai skriver Trygve Tamburstuen i et svar til meg at sall erfaring nasjonali og internasjonalt viser at utvikling av nye næringer krever selektive og målrettede virksmidler, noe blant annet den ubyre vellykkede utviklingen av den norske petroleumsnæringen visers.

Jeg vet ikke hva Tamburstu en mener med «selekilve og målretnede virkemidler«, men det kunne vært veldig interessant ä høre om den omfattende erfaringen Tamburstuen sikter til. La meg i den forbindelse minne om at det vi diskuterer, er selektive subsidietiftak og ertablering av statselerskap innenfor umodne næringer ned svært usikker lønnsombet.

At petroleumsmæringen remstår som et godt eksempel på en slik politikk, er vanskelig å forstå. Det var utenlandske selskapper som først fant olje i Nordøjøen. Statoil ble etablert lenge etter at det var klart at olje var en svært ettertraktet ressurs. Det var ikke unikt for Norge å ha et statsoljesselskap, og næringen ble ikke sabsidiert freen.

At oljeeventyret også kom Norge og befolkningen til gode, skyldes at politikerne sikret et godt regulerings- og skatteregime, konkarranse på sokkelen og en fornuftig forvaltring av rikdommen. Om vi kunne fått enda mer ut av eventyret dersom Statoil hadde vært privat eller delprivatiser før, er det ingen som i dag kan vite.

Kristin Clemet,

Tør vi å snakke om covid-19 og genetikk?

Debatt

Sheraz Yaqub, fersteamanuensia. Universitetet i Oslo og overlege. Oslo universitetssykehus



Tom Hemming Karlsen, professor, Universitetet i Oslo og overlege, Oslo universitetssykehus



Folkehelseinstiruntet (FHI) ga tidligøre i april ut en rapport om coxid 49 blant personer født i utlandet. Tallene var justert for yrke, trangboddhet, medisinsk risikogruppe og inntekt.

Bakgrunnen er at utenlandsfødte er størkt overrepresentert når det gjelder smitte og sykelnasinnleggelser. FHs rapport konkhaderer med at overrepresentasjonen i liten grad forklares av deres utvalg av sosioøkonomiske faktorer og meditinske risikogrupper.

ske risikogrupper. Rosert på de nyeste dataene fra England er vi nok noe skeptiske til robustheten i denne konklusjonen. Men forutsatt at FHIs analyser er korreskte, må det lettes etter andre forhold som kan forklare overrepresentasjonen.

Adferd og genetikk

To nakkelord er adferd og genetikk. Når det gjelder det siste, mener vi FHis rapport ikke følger dette sporet i nevneverdig grad. De baserer seg langt ifra på den nyeste forskningen på feltet.

Faktisk nevner ikke FHIs rapport med ett ord den norsikkedede studien som for første gang i verden påviste genetisk risiko for covid-19, publisert i New England Journal of Medicine allerede i juni i fjor.

nal of Medicine allerede i juni i fjor. Kanskje har man gått gilpp av denne på grunn av oppmerksomheten i mediene? Der ble det begreistret lagt all vekt på en sfun fact» som tyder på at folk med blodtype O har mindre risiko for å bli smittet av koronsvårtas. Mens aviser og sosiale medier var opptatt med denne blologiske kuriositreten, lusket hovedfunnet i studien rindr i ukygere. Et mer anonymt genområde på kromosom 3 drev med sine ting, å gi alvorlig sykdom og død hos personen.

Bokreftot av andre studior

Begge dåsse funnene er nå solid bekreftet av tallrike andre studier. For «hovedgenet» på kromosom 3 er effekten i genetisk forstand formidabel: Mens man i europeiske Vi synes det er noe overraskende at FHI ser på genetikk som en lite sannsynlig årsak til å forklare overrepresentasjon for sykehusinnleggelser



befolkningsgrupper normalt finner dennerisikovarianten hos 14 prosent, finner manden hos 32 prosent av unge europeere (undee 60 år) som får alvorlig covid-19 med sykehusinnleggelse og død.

Poenget er at allerede i studien fra juni i tjot pekte forskerne på at genfutunet kunne fore til forskjeller i hvor alvorlig ulikefolkegrupper blir rammet av covid-19.

Om vi for eksempel ser på sørasiatiskebefolkninger, som omfatter blant andre-India og Pakistan, er denne genvariantennormalt til stede hos omtrent halvparten av friske individer, mot altså normalt ca. H prosent hos europeere. Interessant nök, finnes genvarianten praktisk talt ikke hos kinesere og lenger ot i Asia.

Vi synes derfor det er noe overniskende at FHI ser på genetikk som en lite sannsyn lig årsak til å forklare overnepresentasjon for sykehusinnleggelser.

Vaksinestrategi

Vi må ikke glemme at det norske utvalge er lite og uegnet til å trekke bastante konklusjoner. Dersom man ser til Storbritannia, et land med store minoriteter medi opprinnelse fra India. Paktstan og Bangladesh, ser man at det er små forskjeller mellom personer med indisk eller pakietanskopphav. Begge grupper er ettertrykkelig overrepresentert på dystre covid-19-statistikker. Og hvordan covid-19-oppførerseg i India, får vi nå dessverre daglige påminnelser om.

Vi mener at genetisk sårbarhet er en plausibel forklaring på hvorfor nordmennmed opphav fra Ser-Asia er ekstra hardi: rannnet og oftere blir innlagt på sykehusmed covid-16. Helsemyndighetene bør ta disse funnene i betraktning når de skal vundere risikogropper i vaksinestrategjen, både for å få ned smitten og også i andretiltak for å få ned antall sykehusinnleggelser.

Ellers har vi understreket, deriblant i en kronikk i Aftenpisten i plaken, at sårbære minoriteter må være ekstra påpasselige med sin adferd for å unngå smitte. Og de bør absolutt følge vaksinasjområdene.



En indisk mann blir testet for koronaviruset. Indis er hardt rammet av en ny smittebelge. Gener kan være en del av forklaringen, skriver artikkelforfatterne. Foto: Anupam Nath, AP/NTB

PUBLICATIONS PUBLISHED IN 2021 FROM OUS - RESEARCH INSTITUTE OF INTERNAL MEDICINE

Publications 2021

 Andersen E, Chollet ME, Bernardi F, Branchini A, Baroni M, Mariani G, Dolce A, Batorova A, Skarpen E, Myklebust CF, Skretting G, Sandset PM The Factor VII Variant p.A354V-p.P464Hfs: Clinical versus Intracellular and Biochemical Phenotypes

Induced by Chemical Chaperones Appl. Sci.-Basel, 11 (13), 5762

- Andersen E, Chollet ME, Sletten M, Stavik B, Skarpen E, Backe PH, Thiede B, Glosli H, Henriksson CE, Iversen N Molecular Characterization of Two Homozygous Factor VII Variants Associated with Intracranial Bleeding Thromb Haemost, 121 (12), 1588-1598
- Andresen MS, Sletten M, Sandset PM, Iversen N, Stavik B, Tinholt M Coagulation Factor V (F5) is an Estrogen-Responsive Gene in Breast Cancer Cells Thromb Haemost (in press)
- Astermark J, Ay C, Carvalho M, D'Oiron R, Moerloose P, Dolan G, Fontana P, Hermans C, Holme PA, Katsarou O, Kenet G, Klamroth R, Mancuso ME, Marquardt N, Núñez R, Pabinger I, Tait R, Valk PV. New Inhibitors in the Ageing Population: A Retrospective, Observational, Cohort Study of New Inhibitors in Older People with Hemophilia. Thromb Haemost.
- Aukrust P, Kleveland O, Gullestad L Targeting IL-6 Trans-Signaling: Amplifying the Benefits of IL-6 Inhibition in Myocardial Infarction JACC Basic Transl Sci, 6 (5), 444-446
- Awoyemi A, Mayerhofer C, Felix AS, Hov JR, Moscavitch SD, Lappegård KT, Hovland A, Halvorsen S, Halvorsen B, Gregersen I, Svardal A, Berge RK, Hansen SH, Götz A, Holm K, Aukrust P, Åkra S, Seljeflot I, Solheim S, Lorenzo A, Gullestad L, Trøseid M, Broch K Rifaximin or Saccharomyces boulardii in heart failure with reduced ejection fraction: Results from the randomized GutHeart trial EBioMedicine, 70, 103511
- Barratt-Due A, Olsen IC, Nezvalova-Henriksen K, Kåsine T, Lund-Johansen F, Hoel H, Holten AR, Tveita A, Mathiessen A, Haugli M, Eiken R, Kildal AB, Berg Å, Johannessen A, Heggelund L, Dahl TB, Skåra KH, Mielnik P, Le LAK, Thoresen L, Ernst G, Hoff DAL, Skudal H, Kittang BR, Olsen RB et al.

Evaluation of the Effects of Remdesivir and Hydroxychloroquine on Viral Clearance in COVID-19 : A Randomized Trial Ann Intern Med, 174 (9), 1261-1269

- Bavalia R, Bistervels IM, Boersma WG, Quere I, Brisot D, Falvo N, Stephan D, Couturaud F, Schellong S, Beyer-Westendorf J, Montaclair K, Ghanima W, Ten Wolde M, Coppens M, Ferrari E, Sanchez O, Carroll P, Roy PM, Kahn SR, Meijer K, Birocchi S, Kovacs MJ, Hugman A, Ten Cate H, Wik H et al. Quality of life in patients with pulmonary embolism treated with edoxaban versus warfarin Res Pract Thromb Haemost, 5 (5), e12566
- Bigseth TT, Engh JA, Egeland J, Andersen
 E, Andreassen OA, Bang-Kittilsen G, Falk RS, Holmen
 TL, Lindberg M, Mordal J, Nielsen J, Steen
 NE, Ueland T, Vang T, Fredriksen M
 Exploring low grade inflammation by soluble
 urokinase plasminogen activator receptor levels in
 schizophrenia: a sex-dependent association with
 depressive symptoms
 BMC Psychiatry, 21 (1), 527
- Bigseth TT, Fredriksen M, Egeland J, Andersen E, Andreassen OA, Bang-Kittilsen G, Falk RS, Holmen TL, Martinsen EW, Mordal J, Nielsen J, Steen NE, Ueland T, Vang T, Engh JA Elevated levels of soluble urokinase plasminogen activator receptor as a low-grade inflammation marker in schizophrenia: A case-control study Schizophr Res, 228, 190-192
- Bjørkto MH, Barratt-Due A, Nordøy I, Dörje C, Galteland E, Lind A, Hilli A, Aukrust P, Mjøen G The use of eculizumab in Capnocytophaga canimorsus associated thrombotic microangiopathy: a case report BMC Infect Dis, 21 (1), 137
- Blagotinšek Cokan K, Urlep Ž, Moškon M, Mraz M, Kong XY, Eskild W, Rozman D, Juvan P, Režen T Common Transcriptional Program of Liver Fibrosis in Mouse Genetic Models and Humans Int J Mol Sci, 22 (2)
- Bossen L, Vesterhus M, Hov JR, Färkkilä M, Rosenberg WM, Møller HJ, Boberg KM, Karlsen TH, Grønbæk H Circulating Macrophage Activation Markers Predict Transplant-Free Survival in Patients With Primary

Sclerosing Cholangitis Clin Transl Gastroenterol, 12 (3), e00315

 Broch K, Anstensrud AK, Woxholt S, Sharma K, Tøllefsen IM, Bendz B, Aakhus S, Ueland T, Amundsen BH, Damås JK, Berg ES, Bjørkelund E, Bendz C, Hopp E, Kleveland O, Stensæth KH, Opdahl A, Kløw NE, Seljeflot I, Andersen GØ, Wiseth R, Aukrust P, Gullestad L Randomized Trial of Interleukin-6 Receptor Inhibition in Patients With Acute ST-Segment Elevation Myocardial Infarction J Am Coll Cardiol, 77 (15), 1845-1855

 Bøhn SK, Thune I, Flote VG, Frydenberg H, Bertheussen GF, Husøy A, Fjeldheim F, Brunvoll SH, Hjartåker A, Mowinckel MC, Sandset PM, Iversen PO. Effects of a 1-Year Physical Activity Intervention on Markers of Hemostasis among Breast Cancer Survivors: A Randomized Controlled Trial. TH Open, 5(1), e14-e23.

- Christensen EE, Jørgensen MJ, Nore KG, Dahl TB, Yang K, Ranheim T, Huse C, Lind A, Nur S, Stiksrud B, Jenum S, Tonby K, Holter JC, Holten AR, Halvorsen B, Dyrhol-Riise AM Critical COVID-19 is associated with distinct leukocyte phenotypes and transcriptome patterns J Intern Med, 290 (3), 677-692
- Christensen JJ, Narverud I, Ruuth M, Heier M, Jauhiainen M, Ulven SM, Bogsrud MP, Kovanen PT, Halvorsen B, Oda MN, Wium C, Retterstøl K, Öörni K, Holven KB Children with familial hypercholesterolemia display changes in LDL and HDL function: A cross-sectional study J Intern Med, 290 (5), 1083-1097
- COVID-19 Host Genetics Initiative Mapping the human genetic architecture of COVID-19 Nature, 600 (7889), 472-477
- Cui XY, Tjønnfjord GE, Kanse SM, Dahm AEA, Iversen N, Myklebust CF, Sun L, Jiang ZX, Ueland T, Campbell JJ, Ho M, Sandset PM Tissue factor pathway inhibitor upregulates CXCR7 expression and enhances CXCL12-mediated migration in chronic lymphocytic leukemia Sci Rep, 11 (1), 5127
- Dahm AEA, Sandset PM Tissue factor pathway inhibitor and bleeding tendency: can hormonal state explain the differences? Blood Adv, 5 (11), 2516-2517
- 21. Degenhardt F, Mayr G, Wendorff M, Boucher G, Ellinghaus E, Ellinghaus D, ElAbd H, Rosati

E, Hübenthal M, Juzenas S, Abedian S, Vahedi H, Thelma BK, Yang SK, Ye BD, Cheon JH, Datta LW, Daryani NE, Ellul P, Esaki M, Fuyuno Y, McGovern DPB, Haritunians T, Hong M, Juyal G et al.

Transethnic analysis of the human leukocyte antigen region for ulcerative colitis reveals not only shared but also ethnicity-specific disease associations Hum Mol Genet, 30 (5), 356-369

 Delluc A, Ghanima W, Kovacs MJ, Shivakumar S, Kahn SR, Sandset PM, Kearon C, Mallick R, Rodger MA Statins for venous event reduction in patients with venous thromboembolism: A multicenter randomized controlled pilot trial assessing feasibility J Thromb Haemost, 20 (1), 126-132

> Dhillon AK, Rupp C, Bergquist A, Voitl R, Folseraas T, Trøseid M, Midttun Ø, Ueland PM, Karlsen TH, Vesterhus M, Kummen M, Hov JR Associations of neopterin and kynureninetryptophan ratio with survival in primary sclerosing cholangitis Scand J Gastroenterol, 56 (4), 443-452 DOI 10.1080/00365521.2021.1880627, PubMed 33583308

- Drivsholm N, Knudsen AD, Faurholt-Jepsen M, Midttun Ø, Trøseid M, Kirkegaard-Klitbo DM, Ueland PM, Nielsen SD, Gelpi M Alterations in the Kynurenine Pathway of Tryptophan Metabolism Are Associated With Depression in People Living With HIV J Acquir Immune Defic Syndr, 87 (2), e177-e181
- Edvardsen MS, Hindberg K, Hansen ES, Morelli VM, Ueland T, Aukrust P, Brækkan SK, Evensen LH, Hansen JB Plasma levels of von Willebrand factor and future risk of incident venous thromboembolism Blood Adv, 5 (1), 224-232
- 25. Engeseth M, Enden TR, **Sandset PM**, Wik HS. Predictors of long-term post-thrombotic syndrome following high proximal deep vein thrombosis: a cross-sectional study. Thromb J. 19(1), 3.
- 26. Fevang B, Warnatz K, Hurst JR Editorial: Interstitial Lung Disease in Primary Immunodeficiencies Front Immunol, 12, 699126
- Fevang B, Wyller VBB, Mollnes TE, Pedersen M, Asprusten TT, Michelsen A, Ueland T, Otterdal K Lasting Immunological Imprint of Primary Epstein-Barr Virus Infection With Associations to Chronic Low-Grade Inflammation and Fatigue Front Immunol, 12, 715102

- Fossdal G, Mjelle AB, Wiencke K, Bjørk I, Gilja OH, Folseraas T, Karlsen TH, Rosenberg W, Giil LM, Vesterhus M Fluctuating biomarkers in primary sclerosing cholangitis: A longitudinal comparison of alkaline phosphatase, liver stiffness, and ELF JHEP Rep, 3 (5), 100328
- Fraz MSA, Moe N, Revheim ME, Stavrinou ML, Durheim MT, Nordøy I, Macpherson ME, Aukrust P, Jørgensen SF, Aaløkken TM, Fevang B

Granulomatous-Lymphocytic Interstitial Lung Disease in Common Variable Immunodeficiency-Features of CT and ¹⁸F-FDG Positron Emission Tomography/CT in Clinically Progressive Disease Front Immunol, 11, 617985

- Frischmuth T, Hindberg K, Aukrust P, Ueland
 T, Brækkan SK, Hansen JB, Morelli VM
 Plasma Levels of Leptin and Risk of Future Incident
 Venous Thromboembolism
 Thromb Haemost
- Frisk M, Le C, Shen X, Røe ÅT, Hou Y, Manfra O, Silva GJJ, van Hout I, Norden ES, Aronsen JM, Laasmaa M, Espe EKS, Zouein FA, Lambert RR, Dahl CP, Sjaastad I, Lunde IG, Coffey S, Cataliotti A, Gullestad L, Tønnessen T, Jones PP, Altara R, Louch WE Etiology-Dependent Impairment of Diastolic Cardiomyocyte Calcium Homeostasis in Heart Failure With Preserved Ejection Fraction J Am Coll Cardiol, 77 (4), 405-419
- Gatti F, Mia S, Hammarström C, Frerker N, Fosby B, Wang J, Pietka W, Sundnes O, Hol J, Kasprzycka M, Haraldsen G Nuclear IL-33 restrains the early conversion of fibroblasts to an extracellular matrix-secreting phenotype Sci Rep, 11 (1), 108
- 33. Grimnes G, Bhoelan S, Hindberg K, Davids M, Nieuwdorp M, Mollnes TE, Michelsen AE, Ueland T, Brækkan SK, Hansen JB, Tichelaar V Impact of a Vancomycin-Induced Shift of the Gut Microbiome in a Gram-Negative Direction on Plasma Factor VIII:C Levels: Results from a Randomized Controlled Trial Thromb Haemost
- Hausken J, Haugaa H, Hagness M, Line PD, Melum E, Tønnessen TI Thoracic Epidural Analgesia for Postoperative Pain Management in Liver Transplantation: A 10-year Study on 685 Liver Transplant Recipients Transplant Direct, 7 (2), e648
- Helseth R, Kleveland O, Ueland T, Wiseth R, Damas JK, Broch K, Michelsen A, Bendz B, Gullestad L, Aukrust P, Seljeflot I

Tocilizumab increases citrullinated histone 3 in non-ST segment elevation myocardial infarction Open Heart, 8 (1)

- 36. Holm S, Kared H, Michelsen AE, Kong XY, Dahl TB, Schultz NH, Nyman TA, Fladeby C, Seljeflot I, Ueland T, Stensland M, Mjaaland S, Goll GL, Nissen-Meyer LS, Aukrust P, Skagen K, Gregersen I, Skjelland M, Holme PA, Munthe LA, Halvorsen B Immune complexes, innate immunity, and NETosis in ChAdOx1 vaccine-induced thrombocytopenia Eur Heart J, 42 (39), 4064-4072
- Holstein K, Le Quellec S, Klamroth R, Batorova A, Holme PA, Jiménez-Yuste V, Astermark J. Immune tolerance induction in the era of emicizumab - still the first choice for patients with haemophilia A and inhibitors? Haemophilia, 28(2), 215-222.
- Holt MF, Michelsen AE, Shahini N, Bjørkelund E, Bendz CH, Massey RJ, Schjalm C, Halvorsen B, Broch K, Ueland T, Gullestad L, Nilsson PH, Aukrust P, Mollnes TE, Louwe MC The Alternative Complement Pathway Is Activated Without a Corresponding Terminal Pathway Activation in Patients With Heart Failure Front Immunol, 12, 800978
- Hurst JR, Abbas SH, Bintalib HM, Alfaro TM, Baumann U, Burns SO, Condliffe A, Davidsen JR, Fevang B, Gennery AR, Haerynck F, Jacob J, Jolles S, Lamers O, Bergeron A, Malphettes M, Meignin V, Milito C, Milota T, Pergent M, Prasse A, Quinti I, Renzoni E, Sediva A, Stolz D et al. Granulomatous-lymphocytic interstitial lung disease: an international research prioritisation ERJ Open Res, 7 (4)
- 40. Hustad NB, Degerud HM, Hjelmerud I, Fraz MSA, Nordøy I, Trøseid M, Fevang B, Aukrust P, Jørgensen SF Real-World Experiences With Facilitated Subcutaneous Immunoglobulin Substitution in Patients With Hypogammaglobulinemia, Using a Three-Step Ramp-Up Schedule Front Immunol, 12, 670547
- Ianevski A, Yao R, Zusinaite E, Lello LS, Wang S, Jo E, Yang J, Ravlo E, Wang W, Lysvand H, Løseth K, Oksenych V, Tenson T, Windisch MP, Poranen MM, Nieminen AI, Nordbø SA, Fenstad MH, Grødeland G, Aukrust P, Trøseid M, Kantele A, Lastauskienė E, Vitkauskienė A, Legrand N et al. Synergistic Interferon-Alpha-Based Combinations for Treatment of SARS-CoV-2 and Other Viral Infections Viruses, 13 (12)

- 42. Ihle-Hansen H, Hagberg G, Sandset EC, Ihle-Hansen H, Amundsen EK, Sandset PM, Myrstad M
 Anticoagulant reversal in intracerebral haemorrhage
 Tidsskr Nor Laegeforen, 141 (2021-14)
- Ihle-Hansen H, Hagberg G, Sandset EC, Ihle-Hansen H, KoldbergAmundsen E, Sandset PM, Myrstad M Reversal of anticoagulant drugs in case of brain haemorrhage Tidsskr. Nor. Laegeforen., 141 (14), 1363-1366
- Izquierdo-Sanchez L, Lamarca A, La Casta A, Buettner S, Utpatel K, Klümpen HJ, Adeva J, Vogel A, Lleo A, Fabris L, Ponz-Sarvise M, Brustia R, Cardinale V, Braconi C, Vidili G, Jamieson NB, Macias RI, Jonas JP, Marzioni M, Hołówko W, Folseraas T, Kupčinskas J, Sparchez Z, Krawczyk M, Krupa Ł et al. Cholangiocarcinoma landscape in Europe: diagnostic, prognostic and therapeutic insights from the ENSCCA Registry J Hepatol (in press)
- Jacobsen AF and Sandset PM.
 Prior Thromboembolic Disease and Assisted Reproductive Therapy.
 Semin Reprod Med. 39(5-06), 180-185.
- Jiang X, Bergquist A, Löscher BS, Venkatesh G, Mold JE, Holm K, Laerdahl JK, Skånland SS, Maleki KT, Cornillet M, Taskén K, Franke A, Karlsen TH, Björkström NK, Melum E A heterozygous germline CD100 mutation in a family with primary sclerosing cholangitis Sci Transl Med, 13 (582)
- 47. **Jiang X, Melum E** The Role of Natural Killer Cells in Nonalcoholic Steatohepatitis: An Ongoing Debate Cell Mol Gastroenterol Hepatol, 13 (1), 348-349
- Jiménez-Yuste V, Rodríguez-Merchán EC, Matsushita T, Holme PA.
 Concomitant use of bypassing agents with emicizumab for people with haemophilia A and inhibitors undergoing surgery. Haemophilia, 27(4), 519-530.
- Johansen S, Laegreid IJ, Ernstsen SL, Azrakhsh NA, Kittang AO, Lindås R, Gjertsen BT, Vetti N, Mørtberg TV, Sørvoll IH, Holme PA, Ahlen MT, Reikvam H. Thrombosis and thrombocytopenia after HPV vaccination.
 Thromb Haemost 20(2) 700-704

J Thromb Haemost, 20(3), 700-704.

Jørgensen SF, Buechner J, Myhre AE, Galteland
 E, Spetalen S, Kulseth MA, Sorte HS, Holla
 ØL, Lundman E, Alme C, Heier I, Flægstad T, Fløisand
 Y, Benneche A, Fevang B, Aukrust P, Stray-Pedersen

A, Gedde-Dahl T, Nordøy I

A Nationwide Study of GATA2 Deficiency in Norwaythe Majority of Patients Have Undergone Allo-HSCT J Clin Immunol, 42 (2), 404-420

- Kakkos SK, Gohel M, Baekgaard N, Bauersachs R, Bellmunt-Montoya S, Black SA, Ten Cate-Hoek AJ, Elalamy I, Enzmann FK, Geroulakos G, Gottsäter A, Hunt BJ, Mansilha A, Nicolaides AN, Sandset PM, Stansby G, Esvs Guidelines Committee, de Borst GJ, Bastos Gonçalves F, Chakfé N, Hinchliffe R, Kolh P, Koncar I, Lindholt JS, Tulamo R, Twine CP, Vermassen F, Wanhainen A, Document Reviewers, De Maeseneer MG, Comerota AJ, Gloviczki P, Kruip MJHA, Monreal M, Prandoni P, Vega de Ceniga M. Editor's Choice - European Society for Vascular Surgery (ESVS) 2021 Clinical Practice Guidelines on the Management of Venous Thrombosis. Eur J Vasc Endovasc Surg. 61(1), 9-82.
- 52. Karlsen TH, Sheron N, Zelber-Sagi S, Carrieri P, Dusheiko G, Bugianesi E, Pryke R, Hutchinson SJ, Sangro B, Martin NK, Cecchini M, Dirac MA, Belloni A, Serra-Burriel M, Ponsioen CY, Sheena B, Lerouge A, Devaux M, Scott N, Hellard M, Verkade HJ, Sturm E, Marchesini G, Yki-Järvinen H, Byrne CD et al. The EASL-Lancet Liver Commission: protecting the next generation of Europeans against liver disease complications and premature mortality Lancet, 399 (10319), 61-116
- 53. Karlsen TR, Kong XY, Holm S, Quiles-Jiménez A, Dahl TB, Yang K, Sagen EL, Skarpengland T, Øgaard JD, Holm K, Vestad B, Olsen MB, Aukrust P, Bjørås M, Hov JR, Halvorsen B, Gregersen I NEIL3-deficiency increases gut permeability and contributes to a pro-atherogenic metabolic phenotype Sci Rep, 11 (1), 19749
- 54. Kempton CL, Makris M, Holme PA.Management of comorbidities in haemophilia.Haemophilia. 2021 Feb;27 Suppl 3, 37-45.
- Khialani D, Vasan S, Cushman M, Dahm AEA, Sandset PM, Rossouw J, van Hylckama Vlieg A. Venous thrombosis with oral postmenopausal hormone therapy: Roles of activated proteins C resistance and tissue factor pathway inhibitor. J Thromb Haemost. 19(7), 1729-1737.
- 56. Kihlberg K, Baghaei F, Bruzelius M, Funding E, Holme PA, Lassila R, Nummi V, Ranta S, Osooli M, Berntorp E, Astermark J. Treatment outcomes in persons with severe haemophilia B in the Nordic region: The B-NORD study. Haemophilia, 27(3), 366-374.

- 57. Kong XY, Huse C, Yang K, Øgaard J, Berges N, Vik ES, Nawaz MS, Quiles-Jiménez A, Abbas A, Gregersen I, Holm S, Bjerkli V, Rashidi A, Fladeby C, Suganthan R, Sagen EL, Skjelland M, Lång A, Bøe SO, Bjørås M, Aukrust P, Alseth I, Halvorsen B, Dahl TB Endonuclease V Regulates Atherosclerosis Through C-C Motif Chemokine Ligand 2-Mediated Monocyte Infiltration J Am Heart Assoc, 10 (14), e020656
- 58. Langeland H, Damås JK, Mollnes TE, Ludviksen JK, Ueland T, Michelsen AE, Løberg M, Bergum D, Nordseth T, Skjærvold NK, Klepstad P The inflammatory response is related to circulatory failure after out-of-hospital cardiac arrest: A prospective cohort study Resuscitation, 170, 115-125
- Lauritzen KH, Olsen MB, Ahmed MS, Yang K, Rinholm JE, Bergersen LH, Esbensen QY, Sverkeli LJ, Ziegler M, Attramadal H, Halvorsen B, Aukrust P, Yndestad A Instability in NAD⁺ metabolism leads to impaired cardiac mitochondrial function and communication
- 60. Lekva T, Jacobsen DP, Sugulle M, Moe K, Fjeldstad HES, Dechend R, Staff AC Circulating HLA-G and its association with cardiovascular markers in pregnancy J Reprod Immunol, 146, 103331

Elife, 10

- Lekva T, Roland MCP, Estensen ME, Norwitz ER, Tilburgs T, Henriksen T, Bollerslev J, Normann KR, Magnus P, Olstad OK, Aukrust P, Ueland T Dysregulated non-coding telomerase RNA component and associated exonuclease XRN1 in leucocytes from women developing preeclampsiapossible link to enhanced senescence Sci Rep, 11 (1), 19735
- 62. Lekva T, Roland MCP, Estensen ME, Norwitz ER, Tilburgs T, Henriksen T, Bollerslev J, Normann KR, Magnus P, Olstad OK, Aukrust P, Ueland T Author Correction: Dysregulated non-coding telomerase RNA component and associated exonuclease XRN1 in leucocytes from women developing preeclampsia-possible link to enhanced senescence Sci Rep, 11 (1), 22572
- 63. Lerum TV, Maltzahn NN, Aukrust P, Trøseid
 M, Henriksen KN, Kåsine T, Dyrhol-Riise AM, Stiksrud
 B, Haugli M, Blomberg B, Kittang BR, Johannessen
 A, Hannula R, Aballi S, Kildal AB, Eiken R, Dahl
 TB, Lund-Johansen F, Müller F, Rodriguez JR, Meltzer
 C, Einvik G, Ueland T, Olsen IC, NOR-SOLIDARITY
 Consortium et al.
 Persistent pulmonary pathology after COVID-19

is associated with high viral load, weak

antibody response, and high levels of matrix metalloproteinase-9 Sci Rep, 11 (1), 23205

- 64. Marcks N, Aimo A, Januzzi JL, Vergaro G, Clerico A, Latini R, Meessen J, Anand IS, Cohn JN, Gravning J, Ueland T, Bayes-Genis A, Lupón J, de Boer RA, Yoshihisa A, Takeishi Y, Egstrup M, Gustafsson I, Gaggin HK, Eggers KM, Huber K, Tentzeris I, Ripoli A, Passino C, Sanders-van Wijk S et al. Re-appraisal of the obesity paradox in heart failure: a meta-analysis of individual data Clin Res Cardiol, 110 (8), 1280-1291
- Martin KA, Beyer-Westendorf J, Davidson BL, Huisman MV, Sandset PM, Moll S. Use of direct oral anticoagulants in patients with obesity for treatment and prevention of venous thromboembolism: Updated communication from the ISTH SSC Subcommittee on Control of Anticoagulation. J Thromb Haemost, 19 (8), 1874-1882.
- 66. Måseide RJ, Berntorp E, Astermark J, Hansen J, Olsson A, Bruzelius M, Frisk T, Aspdahl M, Nummi V, Tjønnfjord GE, Holme PA Haemophilia early arthropathy detection with ultrasound and haemophilia joint health score in the moderate haemophilia (MoHem) study Haemophilia, 27 (2), e253-e259
- 67. **Måseide RJ**, Berntorp E, Nummi V, Lassila R, Tjønnfjord GE, **Holme PA** Bleeding phenotype of patients with moderate haemophilia A and B assessed by thromboelastometry and thrombin generation Haemophilia, 27 (5), 793-801
- 68. Nakanishi T, Pigazzini S, Degenhardt F, Cordioli M, Butler-Laporte G, Maya-Miles D, Bujanda L, Bouysran Y, Niemi ME, Palom A, Ellinghaus D, Khan A, Martínez-Bueno M, Rolker S, Amitrano S, Roade Tato L, Fava F, FinnGen, COVID-19 Host Genetics Initiative (HGI), Spinner CD, Prati D, Bernardo D, Garcia F, Darcis G, Fernández-Cadenas I et al. Age-dependent impact of the major common genetic risk factor for COVID-19 on severity and mortality

J Clin Invest, 131 (23)

69. Niyonzima N, Rahman J, Kunz N, West EE, Freiwald T, Desai JV, Merle NS, Gidon A, Sporsheim B, Lionakis MS, Evensen K, Lindberg B, Skagen K, Skjelland M, Singh P, Haug M, Ruseva MM, Kolev M, Bibby J, Marshall O, O'Brien B, Deeks N, Afzali B, Clark RJ, Woodruff TM et al. Mitochondrial C5aR1 activity in macrophages controls IL-1β production underlying sterile inflammation Sci Immunol, 6 (66), eabf2489

- 70. Olsen MB, Gregersen I, Sandanger Ø, Yang
 K, Sokolova M, Halvorsen BE, Gullestad L, Broch
 K, Aukrust P, Louwe MC
 Targeting the Inflammasome in Cardiovascular
 Disease
 JACC Basic Transl Sci, 7 (1), 84-98
- Oppen K, Ueland T, Siljan WW, Skadberg Ø, Brede C, Lauritzen T, Aukrust P, Steinsvik T, Husebye E, Michelsen AE, Holter JC, Heggelund L Hepcidin and Ferritin Predict Microbial Etiology in Community-Acquired Pneumonia Open Forum Infect Dis, 8 (4), ofab082
- 72. Otterdal K, Berg A, Michelsen AE, Yndestad A, Patel S, Gregersen I, Halvorsen B, Ueland T, Langeland N, Aukrust P IL-18 and IL-18 binding protein are related to

disease severity and parasitemia during falciparum malaria BMC Infect Dis, 21 (1), 1073

- Pedersen HB, Kaviyani RS, Quist-Paulsen E, Dedi L, Reikvam DH, Jenum S, Fosshaug L, Biernat D, Schwartz T A man in his seventies with pleural effusion, knee pain and dysarthria following open heart surgery Tidsskr Nor Laegeforen, 141 (18)
- Quiles-Jiménez A, Gregersen I, Segers
 FM, Skarpengland T, Kroustallaki P, Yang K, Kong XY, Lauritzen KH, Olsen MB, Karlsen TR, Nyman TA, Sagen EL, Bjerkeli V, Suganthan R, Nygård S, Scheffler K, Prins J, Van der Veer E, Øgaard JD, Fløisand Y, Jørgensen HF, Holven KB, Biessen EA, Nilsen H, Dahl TB et al. DNA glycosylase Neil3 regulates vascular smooth muscle cell biology during atherosclerosis development Atherosclerosis, 324, 123-132
- Rai AS, Sletner L, Jenum AK, Øverby NC, Stafne SN, Lekva T, Pripp AH, Sagedal LR Identifying women with gestational diabetes based on maternal characteristics: an analysis of four Norwegian prospective studies BMC Pregnancy Childbirth, 21 (1), 615
- Reding MT, Pabinger I, Holme PA, Poulsen L, Negrier C, Chalasani P, Maas Enriquez M, Wang M, Meijer K, Mancuso ME, Lalezari S.
 Confirmed long-term safety and efficacy of prophylactic treatment with BAY 94-9027 in severe haemophilia A: final results of the PROTECT VIII extension study.
 Haemophilia, 27(3), e347-e356.
- Reich M, Spomer L, Klindt C, Fuchs K, Stindt J, Deutschmann K, Höhne J, Liaskou E, Hov JR, Karlsen TH, Beuers U, Verheij J, Ferreira-Gonzalez S, Hirschfield G, Forbes SJ, Schramm

C, Esposito I, Nierhoff D, Fickert P, Fuchs CD, Trauner M, García-Beccaria M, Gabernet G, Nahnsen S, Mallm JP et al. Downregulation of TGR5 (GPBAR1) in biliary epithelial cells contributes to the pathogenesis of sclerosing cholangitis J Hepatol, 75 (3), 634-646

- Reponen EJ, Tesli M, Dieset I, Steen NE, Vedal TSJ, Szabo A, Werner MCF, Lunding SH, Johansen IT, Rødevand LN, Andreassen OA, Ueland T Adiponectin Is Related to Cardiovascular Risk in Severe Mental Illness Independent of Antipsychotic Treatment Front Psychiatry, 12, 623192
- 79. Roland MCP, Godang K, Aukrust P, Henriksen T, Lekva T Low CETP activity and unique composition of large VLDL and small HDL in women giving birth to smallfor-gestational age infants Sci Rep, 11 (1), 6213
- 80. Sampaziotis F, Muraro D, Tysoe OC, Sawiak S, Beach TE, Godfrey EM, Upponi SS, Brevini T, Wesley BT, Garcia-Bernardo J, Mahbubani K, Canu G, Gieseck R, **Berntsen NL**, Mulcahy VL, Crick K, Fear C, Robinson S, Swift L, Gambardella L, Bargehr J, Ortmann D, Brown SE, Osnato A, Murphy MP et al.
 Cholangiocyte organoids can repair bile ducts after transplantation in the human liver Science, 371 (6531), 839-846
- Schneider KM, Candels LS, Hov JR, Myllys M, Hassan R, Schneider CV, Wahlström A, Mohs A, Zühlke S, Liao L, Elfers C, Kilic K, Henricsson M, Molinaro A, Hatting M, Zaza A, Drasdo D, Frissen M, Devlin AS, Gálvez EJC, Strowig T, Karlsen TH, Hengstler JG, Marschall HU, Ghallab A et al. Gut microbiota depletion exacerbates cholestatic liver injury via loss of FXR signalling Nat Metab, 3 (9), 1228-1241
- 82. Schultz NH, Fareed J, Holme PA Investigation of the Optimal Dose aPCC in Reversing the Effect of Factor Xa Inhibitors-An In Vitro Study Clin Appl Thromb Hemost, 27, 10760296211021156
- Schultz NH, Glosli H, Bjørnsen S, Holme PA The effect of emicizumab and bypassing agents in patients with hemophilia - An in vitro study Res Pract Thromb Haemost, 5 (5), e12561
- Schultz NH, Sørvoll IH, Michelsen AE, Munthe LA, Lund-Johansen F, Ahlen MT, Wiedmann M, Aamodt AH, Skattør TH, Tjønnfjord GE, Holme PA Thrombosis and Thrombocytopenia after ChAdOx1 nCoV-19 Vaccination N Engl J Med, 384 (22), 2124-2130

- 85. Sharma K, Asp NT, Harrison SP, Siller R, Baumgarten SF, Gupta S, Chollet ME, Andersen E, Sullivan GJ, Simonsen A Autophagy modulates cell fate decisions during lineage commitment Autophagy Online ahead of print.
- 86. Sikkeland LIB, Qiao SW, Ueland T, Myrdal O, Wyrożemski Ł, Aukrust P, Jahnsen FL, Sjåheim T, Kongerud J, Molberg Ø, Lund MB, Bækkevold ES Lung CD4+ T-cells in patients with lung fibrosis produce pro-fibrotic interleukin-13 together with interferon-v Eur Respir J, 57 (3)

87. Skarpengland T, Macpherson ME, Hov JR, Kong XY, Bohov P, Halvorsen B, Fevang B, Berge RK, Aukrust P, Jørgensen SF Altered Plasma Fatty Acids Associate with Gut Microbial Composition in Common Variable Immunodeficiency J Clin Immunol, 42 (1), 146-157

88. Skaarud KJ, Hov JR, Hansen SH, Kummen M, Valeur J, Seljeflot I, Bye A, Paulsen V, Lundin KEA, Trøseid M, Tjønnfjord GE, Iversen PO Mortality and microbial diversity after allogeneic hematopoietic stem cell transplantation: secondary analysis of a randomized nutritional intervention trial

Sci Rep, 11 (1), 11593

- 89. Szabo A, O'Connell KS, Ueland T, Sheikh MA, Agartz I, Andreou D, Aukrust P, Boye B, Bøen E, Drange OK, Elvsåshagen T, Engh JA, Hope S, Collier Høegh M, Joa I, Johnsen E, Kroken RA, Vik Lagerberg T, Lekva T, Malt UF, Melle I, Morken G, Nærland T, Steen VM, Sørensen K et al. Increased circulating IL-18 levels in severe mental disorders indicate systemic inflammasome activation Brain Behav Immun, 99, 299-306
- 90. Thudium RF, Knudsen AD, Von Stemann JH, Hove-Skovsgaard M, Hoel H, Mocroft A, Reekie J, Ronit A, Gerstoft J, Vestbo J, Trøseid M, Borges ÁH, Ostrowski SR, Nielsen SD Independent Association of Interleukin 6 With Low Dynamic Lung Function and Airflow Limitation in Well-Treated People With Human Immunodeficiency Virus J Infect Dis, 223 (10), 1690-1698
- 91. Thudium RF, Ringheim H, Ronit A, Hoel H, Benfield T, Mocroft A, Gerstoft J, Trøseid M, Borges ÁH, Ostrowski SR, Vestbo J, Nielsen SD Independent Associations of Tumor Necrosis Factor-Alpha and Interleukin-1 Beta With Radiographic Emphysema in People Living With HIV Front Immunol, 12, 668113

- 92. Traaen GM, Aakerøy L, Hunt TE, Øverland B, Bendz C, Sande LØ, Aakhus S, Fagerland MW, Steinshamn S, Anfinsen OG, Massey RJ, Broch K, Ueland T, Akre H, Loennechen JP, Gullestad L Effect of Continuous Positive Airway Pressure on Arrhythmia in Atrial Fibrillation and Sleep Apnea: A Randomized Controlled Trial Am J Respir Crit Care Med, 204 (5), 573-582
- 93. Ueland T, Abraityte A, Norum H, Varathalingam S, Gullestad L, Aukrust P, Andreassen AK Circulating regulators of the wingless pathway in precapillary pulmonary hypertension Respirology, 26 (6), 574-581
- 94. Ueland T, Astrup E, Otterdal K, Lekva T, Janardhanan J, Prakash JAJ, Thomas K, Michelsen AE, Aukrust P, Varghese GM, Damås JK Secreted Wnt antagonists in scrub typhus PLoS Negl Trop Dis, 15 (4), e0009185
- 95. Ueland T, Dyrhol-Riise AM, Woll BM, Holten AR, Petteresen F, Lind A, Dudman SG, Heggelund L, Holter JC, Aukrust P Increased inflammatory markers reflecting fibrogenesis are independently associated with cardiac involvement in hospitalized COVID-19 patients J Infect, 82 (5), 186-230
- 96. Ueland T, Gullestad L, Kou L, Young JB, Pfeffer MA, van Veldhuisen DJ, Swedberg K, Mcmurray JJV, Desai AS, Anand IS, Aukrust P Growth differentiation factor 15 predicts poor prognosis in patients with heart failure and reduced ejection fraction and anemia: results from RED-HF Clin Res Cardiol 111(4):440-450
- 97. Valborgland T, Isaksen K, Yndestad A, Lindal S, Myreng K, Munk PS, Larsen AI Increased functional capacity after 12 weeks of exercise training does not transform into improved skeletal muscle metabolism or ultrastructure in heart failure patients on modern optimal medical therapy Eur. J. Prev. Cardiol., 28 (9), 2047487320919863-E37
- 98. Vergaro G, Gentile F, Meems LMG, Aimo A, Januzzi JL, Richards AM, Lam CSP, Latini R, Staszewsky L, Anand IS, Cohn JN, Ueland T, Gullestad L, Aukrust P, Brunner-La Rocca HP, Bayes-Genis A, Lupón J, Yoshihisa A, Takeishi Y, Egstrup M, Gustafsson I, Gaggin HK, Eggers KM, Huber K, Gamble GD et al. NT-proBNP for Risk Prediction in Heart Failure: Identification of Optimal Cutoffs Across Body Mass **Index Categories** JACC Heart Fail, 9 (9), 653-663
- 99. Vestad B, Nyman TA, Hove-Skovsgaard M, Stensland M, Hoel H, Trøseid AS, Aspelin T, Aass HCD, Puhka M, Hov JR, Nielsen SD, Øvstebø R, Trøseid M

Plasma extracellular vesicles in people living with HIV and type 2 diabetes are related to microbial translocation and cardiovascular risk Sci Rep, 11 (1), 21936

- Vesterhus M, Wiencke K, Haukeland JW, Frigstad SO, Karlsen LN, Jørgensen KK, Folseraas T Diagnosis and treatment of autoimmune hepatitis Tidsskr Nor Laegeforen, 141 (10)
- Violette PD, Cartwright R, Devereaux PJ, Gross PL, Kaukonen KM, Sandset PM, Kilpeläinen TP, Lavikainen LI, Sallinen V, Horstia S, Guyatt GH, Tikkinen KAO.
 ARTS: A Large, International Trial of Thromboprophylaxis in Intra-abdominal, Gynecologic, and Urologic Surgery. Eur Urol Focus, 7(6), 1222-1225.
- 102. Wiedmann M, Skattør T, Stray-Pedersen A, Romundstad L, Antal EA, Marthinsen PB, Sørvoll IH, Leiknes Ernstsen S, Lund CG, Holme PA, Johansen TO, Brunborg C, Aamodt AH, Schultz NH, Skagen K, Skjelland M. Vaccine Induced Immune Thrombotic Thrombocytopenia Causing a Severe Form of Cerebral Venous Thrombosis With High Fatality Rate: A Case Series. Front Neurol, 12, 721146.
- 103. Wik HS, Kahn S, Eriksson H, Morrison D, Ghanima W, Schulman S, Sandset PM.
 Post-thrombotic syndrome in patients with venous thromboembolism treated with dabigatran or warfarin: A long-term crosssectional follow-up of RE-COVER study patients.
 J Thromb Haemost, 19 (10), 2495-2503.
- 104. Zheng T, Ellinghaus D, Juzenas S, Cossais F, Burmeister G, Mayr G, Jørgensen IF, Teder-Laving M, Skogholt AH, Chen S, Strege PR, Ito G, Banasik K, Becker T, Bokelmann F, Brunak S, Buch S, Clausnitzer H, Datz C, DBDS Consortium, Degenhardt F, Doniec M, Erikstrup C, Esko T, Forster M et al. Genome-wide analysis of 944 133 individuals provides insights into the etiology of haemorrhoidal disease Gut, 70 (8), 1538-1549
- 105. Zimmer CL, Filipovic I, Cornillet M, O'Rourke CJ, Berglin L, Jansson H, Sun D, Strauss O, Hertwig L, Johansson H, von Seth E, Sparrelid E, Dias J, Glaumann H, **Melum E**, Ellis EC, Sandberg JK, Andersen JB, Bergquist A, Björkström NK Mucosal-associated invariant T-cell tumor infiltration predicts long-term survival in cholangiocarcinoma Hepatology Online ahead of print

- 106. Zimmer CL, von Seth E, Buggert M, Strauss O, Hertwig L, Nguyen S, Wong AYW, Zotter C, Berglin L, Michaëlsson J, Hansson MR, Arnelo U, Sparrelid E, Ellis ECS, Söderholm JD, Keita ÅV, Holm K, Özenci V, Hov JR, Mold JE, Cornillet M, Ponzetta A, Bergquist A, Björkström NK A biliary immune landscape map of primary sclerosing cholangitis reveals a dominant network of neutrophils and tissue-resident T cells Sci Transl Med, 13 (599)
- 107. Aamodt AH, Høgestøl EA, Popperud TH, Holter JC, Dyrhol-Riise AM, Tonby K, Stiksrud B, Quist-Paulsen E, Berge T, Barratt-Due A, Aukrust
 P, Heggelund L, Blennow K, Zetterberg H, Harbo HF Blood neurofilament light concentration at admittance: a potential prognostic marker in COVID-19 J Neurol, 268 (10), 3574-3583
- 108. Aamodt AH, Tauboll E, Eichele T, Romundstad L, Sorteberg A, Wallace S, Fromm A, Raastad MF, Sand T, Skagen K, Eltoft A, Kefaloykos C, Frisvold SK, Nilsen KB, Carlsson M, Brathen G, Bakke I, Horn MA, Wiedmann M, Tennoe B, Totland JA, Ronning OM, Kurz M, Storstein A Brain monitoring in hospitals needs to be strengthened Tidsskr. Nor. Laegeforen., 141 (15), 1431-1433
- 109. Aarsetøy R, Ueland T, Aukrust P, Michelsen AE, de la Fuente RL, Pönitz V, Brügger-Andersen T, Grundt H, Staines H, Nilsen DWT Angiopoietin-2 and angiopoietin-like 4 protein provide prognostic information in patients with suspected acute coronary syndrome Oct;290(4):894-909
- Aarsetøy R, Ueland T, Aukrust P, Michelsen
 AE, Leon de la Fuente R, Grundt H, Staines
 H, Nygaard O, Nilsen DWT
 Complement component 7 is associated with
 total- and cardiac death in chest-pain patients with
 suspected acute coronary syndrome
 BMC Cardiovasc Disord, 21 (1), 496
- 111. Sampaziotis F, Muraro D, Tysoe OC, Sawiak S, Beach TE, Godfrey EM, Upponi SS, Brevini T, Wesley BT, Garcia-Bernardo J, Mahbubani K, Canu G, Gieseck R, Berntsen NL, Mulcahy VL, Crick K, Fear C, Robinson S, Swift L, Gambardella L, Bargehr J, Ortmann D, Brown SE, Osnato A, Murphy MP, et al. Cholangiocyte organoids can repair bile ducts after transplantation in the human liver Science, 371 (6531), 839-846



The Research Institute of Internal Medicine

Oslo University Hospital, Rikshospitalet P.O. Box 4950 Nydalen, 0424 Oslo, Norway

> Tel: +47 23 07 00 00 Email: riim@ous-hf.no

http://ous-research.no/riim/

UiO **Conversity of Oslo**

G Oslo University Hospital

www.oslo-universitetssykehus.no

Oslo University Hospital is Norway's largest hospital, and conducts a major portion of medical research and education of medical personnel in Norway. Post: Oslo University Hospital, P O Box 4950 Nydalen, NO-0420 Oslo, Norway.